

A Tradition of Financial Innovation<sup>SM</sup>

PRIMARY FUND

**U.S. GOVERNMENT FUND** 

**U.S. TREASURY FUND** 

RESERVE LIQUID PERFORMANCE MONEY MARKET FUND

of The Reserve Fund

PROSPECTUS SEPTEMBER 28, 2007

The Securities and Exchange Commission has not approved or disapproved these securities or passed upon the accuracy or adequacy of this Prospectus. Any representation to the contrary is a criminal offense.

Eliminate Mail Clutter and Save Natural Resources! Sign up for Reserve eDelivery at www.TheR.com/edelivery

#### Supplement Dated March 19, 2009

## PRIMARY FUND, U.S. TREASURY FUND, and TREASURY & REPO FUND of the Reserve Fund

## RESERVE YIELD PLUS FUND of the Reserve Short-Term Investment Trust

The following disclosure updates the current Prospectus and Statement of Additional Information for the each Fund named above.

On March 3, 2009, the staff of the Securities and Exchange Commission's Division of Enforcement informed counsel to Resrv Partners Inc. ("Resrv"), the distributor for each Fund, of the SEC staff's intention to recommend that the SEC bring an enforcement action against Resrv alleging violations of certain provisions of the federal securities laws. Resrv expects to defend vigorously against the allegations.

As previously reported, on December 18, 2008, the staff of the SEC's Division of Enforcement informed counsel to Reserve Management Company, Inc. ("RMCI"), the investment adviser to each Fund, of the SEC staff's intention to recommend that the SEC bring an enforcement action against RMCI alleging violations of certain provisions of the federal securities laws. The staff also gave notice of its intention to recommend enforcement actions against Bruce Bent, President of RMCI and President and Chairman of the Board of each Fund, against Bruce Bent II, Senior Vice President of RMCI and Co-Chief Executive Officer of each Fund and against Arthur Bent III, Chief Operating Officer and Treasurer of RMCI and Co-Chief Executive Officer of each Fund. RMCI, Mr. Bruce Bent, Mr. Bruce Bent II and Mr. Arthur Bent III are defending themselves vigorously against the allegations.

\_\_\_\_\_

#### Supplement Dated September 18, 2008

PRIMARY FUND, PRIMARY II FUND, RESERVE LIQUID PERFORMANCE MONEY MARKET FUND, TREASURY & REPO FUND, U.S. GOVERNMENT FUND, U.S. TREASURY FUND, U.S. GOVERNMENT II FUND of the Reserve Fund

INTERSTATE TAX-EXEMPT FUND, CALIFORNIA MUNICIPAL MONEY-MARKET FUND, CONNECTICUT MUNICIPAL MONEY-MARKET FUND, FLORIDA MUNICIPAL MONEY-MARKET FUND, MASSACHUSETTS MUNICIPAL MONEY-MARKET FUND, MICHIGAN MUNICIPAL MONEY-MARKET FUND, NEW JERSEY MUNICIPAL MONEY-MARKET FUND, OHIO MUNICIPAL MONEY-MARKET FUND PENNSYLVANIA MUNICIPAL MONEY-MARKET FUND, VIRGINIA MUNICIPAL MONEY-MARKET FUND of the Reserve Municipal Money-Market Trust II

NEW YORK MUNICIPAL MONEY-MARKET FUND of the Reserve New York Municipal Money-Market Trust

ARIZONA MUNICIPAL MONEY-MARKET FUND, LOUISIANA MUNICIPAL MONEY-MARKET FUND
MINNESOTA MUNICIPAL MONEY-MARKET FUND
of the Reserve Municipal Money-Market Trust

## RESERVE YIELD PLUS FUND, RESERVE YIELD PLUS INSTITUTIONAL FUND of the Reserve Short-Term Investment Trust

The following disclosure updates the section entitled "How to Buy Shares" in the Prospectus for each Fund named above.

Effective September 18, 2008 and until further notice, each Fund named above will no longer offer any class of shares for purchase, except through dividend reinvestment.

Effective September 18, 2008 and until further notice, the following Funds will each price its shares once a day at 12:00 p.m. Eastern Time: Interstate Tax-Exempt Fund, California Municipal Money-Market Fund, Connecticut Municipal Money-Market Fund, Florida Municipal Money-Market Fund, Michigan Municipal Money-Market Fund, New Jersey Municipal Money-Market Fund, Ohio Municipal Money-Market Fund, Pennsylvania Municipal Money-Market Fund, Virginia Municipal Money-Market Fund, New York Municipal Money-Market Fund, Arizona Municipal Money-Market Fund, Louisiana Municipal Money-Market Fund and Minnesota Municipal Money-Market Fund.

Effective September 18, 2008 and until further notice, the following Fund will price its shares once a day at 2:00 p.m. Eastern Time: U.S. Treasury Fund.

Effective September 18, 2008 and until further notice, the following Funds will each price its shares once a day at 5:00 p.m. Eastern Time: Primary Fund, Treasury & Repo Fund, U.S. Government Fund, Reserve Yield Plus Fund and Reserve Yield Plus Institutional Fund.

Effective September 18, 2008 and until further notice, the following Funds will each price its shares once a day at 5:30 p.m. Eastern Time: Reserve Liquid Performance Money Market Fund, Primary II Fund and the U.S. Government II Fund.

These will now be the cut-off times for each Fund.

The following disclosure updates the section entitled "How to Sell Shares" in the Prospectus for each Fund named above.

Effective September 18, 2008 and until further notice, proceeds from a redemption request will be transmitted to a shareholder no later than the seventh calendar day after the receipt of the redemption request in good order. Shares do not earn dividends on the day the redemption is processed, regardless of the time the order is received.

The seven-day redemption period will not apply to debit card transactions, Automated Clearinghouse transactions or check transactions written against your account in connection with a Fund provided that any such shareholder transaction or multiple transactions by the same account holder does not exceed \$10,000.

\* \* \* \* \*

Any contrary disclosure in each Prospectus concerning a Fund should be ignored.

Shareholders should retain this Supplement for future reference.

## **Supplement Dated September 17, 2008**

## PRIMARY FUND of The Reserve Fund

The following disclosure updates the section entitled "How to Sell Shares" in the Prospectus.

Effective September 17, 2008 and until further notice, proceeds from a redemption request will be transmitted to a shareholder no later than the seventh calendar day after the receipt of the redemption request in good order. Shares do not earn dividends on the day the redemption is processed, regardless of the time the order is received.

The seven-day redemption period will not apply to debit card transactions, Automated Clearinghouse transactions or check transactions written against your account in connection with the Fund provided that any such shareholder transaction or multiple transactions by the same account holder does not exceed \$10,000.

The following disclosure updates the section entitled "How to Buy Shares – Calculation of Net Asset Value" in the Prospectus.

Effective September 17, 2008, the Fund will price its shares once a day at 5:00 p.m. Eastern Time. This will now be the Fund's cut-off time.

\* \* \* \* \*

This updated disclosure only concerns the Primary Fund. Any contrary disclosure in the Prospectus in connection with the Fund should be ignored.

Shareholders should retain this Supplement for future reference.

## Supplement Dated May 21, 2008 to the

## PRIMARY FUND, U.S. GOVERNMENT FUND, U.S.TREASURY FUND of the Reserve Fund

INTERSTATE TAX-EXEMPT FUND, CALIFORNIA MUNICIPAL MONEY-MARKET FUND, CONNECTICUT MUNICIPAL MONEY-MARKET FUND, FLORIDA MUNICIPAL MONEY-MARKET FUND, MASSACHUSETTS MUNICIPAL MONEY-MARKET FUND,

MICHIGAN MUNICIPAL MONEY-MARKET FUND, NEW JERSEY MUNICIPAL MONEY-MARKET FUND, OHIO MUNICIPAL MONEY-MARKET FUND, PENNSYLVANIA MUNICIPAL MONEY-MARKET FUND, VIRGINIA MUNICIPAL MONEY-MARKET FUND

of the Reserve Municipal Money-Market Trust II

NEW YORK MUNICIPAL MONEY-MARKET FUND of the Reserve New York Municipal Money-Market Trust

# ARIZONA MUNICIPAL MONEY-MARKET FUND, LOUISIANA MONEY-MARKET FUND, MINNESOTA MONEY-MARKET FUND of the Reserve Municipal Money-Market Trust

#### **Prospectus Dated September 28, 2007**

The first and second paragraphs under the section entitled "How to Sell Shares" in the Prospectus is amended by deleting the paragraphs in their entirety and replacing them with the following:

You may redeem your shares on each day that the Funds' NAV is calculated. Shares will be redeemed at the next NAV determined after a proper redemption request, by telephone or in writing, is received by a Fund or by an authorized financial intermediary. Redemption requests received after the cut-off time for the calculation of a Fund's final NAV on any day will be redeemed at the net asset value calculated on the next business day. Proceeds from a redemption request will be transmitted to a shareholder no later than the next business day after the receipt of the redemption request in good order. Shares do not earn dividends on the day a redemption is processed, regardless of the time the order is received.

Redemption proceeds can be paid by check, ACH or wire transfer. When redeeming recently purchased shares, please be aware that if a Fund has not yet collected payment for the shares you are selling, it will delay sending the proceeds until it has collected payment (usually not more than ten business days). The Funds may suspend the redemption of shares if trading is restricted on the NYSE, if an emergency is declared by the SEC or if otherwise permitted by SEC order.

\_\_\_\_\_

#### Supplement Dated March 28, 2008 to the

## Primary Fund, U.S. Government Fund, U.S. Treasury Fund and Reserve Liquid Performance Money Market Fund of The Reserve Fund

### Prospectus and Statement of Additional Information Dated September 28, 2007

The following disclosure updates the current Prospectus and Statement of Additional Information for the Reserve Liquid Performance Money Market Fund.

All references to the Reserve Liquid Performance Money Market Fund are deleted. The Reserve Liquid Performance Money Market Fund is now offered by a separate prospectus and Statement of Additional Information, dated March 28, 2008, which may be obtained by writing The Reserve, 1250 Broadway, New York, NY 10001-3701 or calling 888-851-7237.

\_\_\_\_\_

## Supplement Dated March 14, 2008 to the

#### RESERVE LIQUID PERFORMANCE MONEY MARKET FUND of The Reserve Fund

#### Prospectus and Statement of Additional Information Dated September 28, 2007

The second sentence under the section entitled, "How to Buy Shares – Calculation of Net Asset Value" in the Prospectus is replaced in its entirety with the following:

The cut-off times are 8:30 a.m., 9:00 a.m., thereafter hourly up to and including 5:00 p.m. Eastern Time for the Primary Fund and U.S. Government Fund and 8:30 a.m., 9:00 a.m., thereafter hourly up to and including 2:00 p.m. Eastern Time for the U.S. Treasury Fund and 8:30 a.m., 9:00 a.m., and thereafter hourly up to and including 5:00 p.m., then 5:30 p.m. Eastern Time for the Reserve Liquid Performance Money Market Fund.

The second paragraph under the section entitled, "Other Service Providers" in the Statement of Additional Information is replaced in its entirety with the following:

Custodian for the Primary Fund U.S.Treasury Fund and U.S. Government Fund. JP Morgan Chase & Co., 4 New York Plaza, New York, NY 10004 is the custodian of the assets of each Fund (the "Custodian") pursuant to a Custodian Agreement with the Trust on behalf of each Fund.

**Custodian for Reserve Liquid Performance Money-Market Fund.** State Street Bank and Trust Company, 2 Avenue De Lafayette, Boston, MA 02111 is the custodian of the assets of the Fund (the "Custodian") pursuant to a Custodian Agreement with the Trust on behalf of the Fund.

\_\_\_\_\_\_

#### Reserve Liquid Performance Money Market Fund of The Reserve Fund

## Supplement dated December 27, 2007 to Prospectus and Statement of Additional Information dated September 28, 2007

The following disclosure updates the current Prospectus and Statement of Additional Information for the Reserve Liquid Performance Money Market Fund of The Reserve Fund.

Liquidity Assets Limited, a company organized under the laws of the Cayman Islands (the "Investor"), owned 99% of Reserve Liquid Performance Money Market Fund (the "Fund") as of December 18, 2007. The Investor is an indirect, wholly-owned subsidiary of The Goldman Sachs Group, Inc. So long as its ownership interest in the Fund remains at more than 50%, the Investor would be able to control the outcome of any matter submitted to shareholders of the Fund on which shareholders vote separately from other investment series of The Reserve Fund. The Investor also would be able to call a special meeting of Fund shareholders and cause a change to the Fund's investment objective or fundamental investment restrictions.

The Audit Committee has selected Ernst & Young LLP ("Ernst & Young"), located at 5 Times Square, New York, New York, to serve as the independent registered public accounting firm for the Fund. Ernst & Young will audit the Fund's financial statements for the fiscal year ended November 30, 2007.

## Primary Fund, U.S. Government Fund, U.S. Treasury Fund, Reserve Liquid Performance Money Market Fund of The Reserve Fund

#### Supplement dated November 30, 2007 to Prospectus dated September 28, 2007

The second sentence of the section entitled "How to Buy Shares - Calculation of Net Asset Value" on page 16 of the Prospectus is replaced in its entirety with the following:

The cut-off times are 8:30 a.m., 9:00 a.m., thereafter hourly up to and including 5:00 p.m. Eastern Time for the Primary Fund, U.S. Government Fund and Reserve Liquid Performance Money Market Fund and 8:30 a.m., 9:00 a.m., thereafter hourly up to and including 2:00 p.m. Eastern Time for the U.S. Treasury Fund.

The last paragraph of the section entitled "How to Buy Shares - Payment for Shares" on page 18 of the Prospectus is replaced in its entirety with the following:

Your order will be priced at the respective Fund's NAV calculated on the day of receipt if we, or an authorized financial intermediary who has a sales agreement with the Funds' distributor, receive your properly completed order before the cut-off time and your payment by federal wire is received on the same day, and you will earn dividends beginning on that day. If you pay for shares by check, your order will be priced at the NAV calculated on the day we, or an authorized financial intermediary who has a sales agreement with the Funds' distributor, receive your properly completed order and your payment by check before the cut-off time. Share purchases by check begin earning dividends when the check is converted into federal funds (normally the business day after the check is received). Checks and wires which do not correctly identify the account to be credited may be returned or may delay the purchase of shares.

The first paragraph of the section entitled "How to Sell Shares" on page 20 of the Prospectus is replaced in its entirety with the following:

You may redeem your shares on any day that the Funds' NAV is calculated. Shares will be redeemed at the next NAV determined after a redemption request, by telephone or in writing, is received by a Fund, or by an authorized financial intermediary. Redemption requests received after the cut-off time for the calculation of the Funds' NAV on any day will be redeemed at the NAV calculated on the next business day. Shares do not earn dividends on the day a redemption is processed, regardless of the time the order is received.

\* \* \* \* \*

Any contrary disclosure in the Funds' Prospectus should be ignored. Specifically, the seventh sentence under "How to Buy Shares -Calculation of Net Asset Value" on page 16 of the Prospectus and the third sentence in the second paragraph under the section entitled "Dividends & Taxes" on page 27 of the Prospectus do not apply.

Shareholders should retain this Supplement for future reference.

## table of contents

about the funds	
Investment Objectives	2
Principal Investment Strategies	2
Principal Risks	
Performance	e
Fees & Expenses	10
Fund Management	15
your account How To Buy Shares How to Sell Shares Frequent Purchases and Redemptions	20
shareholder services	22
dividends & taxes	27
financial highlights	29

## questions?

Shareholders should direct their inquiries to the firm from which they received this Prospectus or to The Reserve.

The Reserve
1250 Broadway
New York, NY 10001-3701
800-637-1700 (telephone)
212-401-5930 (facsimile)
customerservice@TheR.com
or visit our Web site at www.TheR.com

It Pays to Keep Money in Reserve®

## **Investment Objectives**

The investment objective of the Primary Fund, U.S. Government Fund, U.S. Treasury Fund and Reserve Liquid Performance Money Market Fund, (together the "Funds") is to seek as high a level of current income as is consistent with the preservation of capital and liquidity.

### **Principal Investment Strategies**

The Funds are money market funds, designed as a convenient alternative to the direct investment of temporary cash balances in short-term instruments. The Funds seek to employ idle cash at yields competitive with yields of other comparable short-term investments, and to reduce or eliminate the mechanical problems of direct investment, such as scheduling maturities and reinvestment, evaluating the credit of issuers, investing in round lots, and safeguarding the receipt and delivery of securities. Each Fund invests only in *short-term securities* and seeks to maintain a stable \$1.00 share price.

 Short-term securities – securities with maturities of not more than 762 days (25 months) for securities issued or guaranteed by the U.S. Government, as to principal and interest, and 397 days (13 months) for other securities.

The investment adviser to the Funds monitors a range of economic and financial factors. Based on this analysis, the assets of the Funds are invested in a mix of U.S. dollar-denominated *money market securities* that are intended to provide as high a yield as possible without violating each Fund's credit quality and maturity policies or jeopardizing the stability of its share price. The average maturity of each Fund's securities portfolio will not be more than 90 days.

 Money market securities – short-term securities that conform to the duration and credit quality standards of Rule 2a-7 under the Investment Company Act of 1940, as amended.

**Primary Fund.** The Primary Fund seeks to attain its objective by investing in *U.S. government securities*, corporate debt obligations, asset-backed securities, obligations of domestic and foreign banks (including deposit-type obligations), instruments of comparable quality as determined by the Board of Trustees and instruments fully collateralized by such obligations.

 U.S. government securities – securities issued by the government of the United States, its agencies and instrumentalities.

The Primary Fund will principally invest in debt and deposit-type obligations, such as negotiable certificates of deposit and time deposits, bankers' acceptances and securities backed by letters of credit, of U.S. banking institutions that are members of the Federal Deposit Insurance Corporation (FDIC), other U.S. banks, foreign banks, foreign branches of U.S. banks and U.S. branches of foreign banks (*Eurodollar obligations and Yankeedollar obligations*) located in major industrialized nations in Western Europe, and other countries such as Australia and Canada, which banks have,

at the time of the investment, more than \$25 billion in total assets or the equivalent in other currencies; commercial paper; and asset-backed securities. The Primary Fund may invest more than 25% of its assets in bank obligations.

- Eurodollar obligations dollar-denominated debt obligations issued by foreign branches or subsidiaries of U.S. banks and by foreign banks.
- ♦ Yankeedollar obligations dollar-denominated debt obligations issued by U.S. branches or subsidiaries of foreign banks.

The Primary Fund may also invest in municipal obligations. Municipal obligations include debt obligations issued to obtain funds for various public purposes, including construction of a wide range of public facilities, refunding of outstanding obligations and obtaining of funds for general operating expenses and loans to other public institutions and facilities. In addition, certain types of industrial development bonds are issued by or on behalf of public authorities to finance various facilities operated for private profit.

- *U.S. Government Fund.* The U.S. Government Fund seeks to attain its objective by investing exclusively in *U.S. government securities* and *repurchase agreements* supported by such investments.
  - U.S. government securities securities issued by the government of the United States, its agencies and instrumentalities.
  - Repurchase agreements (REPOs) Under a repurchase agreement, the seller agrees to repurchase a security at a mutually agreed-upon time and price. This results in a fixed rate of return insulated from market fluctuations during such period.
- *U.S. Treasury Fund.* The U.S. Treasury Fund seeks to attain its objective by investing exclusively in securities backed by the *full faith and credit* of the U.S. government which provide interest income exempt from state and local personal income taxes in most states. Typically, the Fund's assets will be invested in U.S. Treasury securities.
  - Full faith and credit The strongest credit backing offered by the U.S. government and the highest degree of safety with respect to the payment of principal and interest.

**Reserve Liquid Performance Money Market Fund.** The Reserve Liquid Performance Money Market Fund seeks to attain its objective by investing directly, or indirectly through repurchase agreements, in *U.S. government securities*, commercial paper, asset-backed securities, deposit-type obligations of domestic and foreign banks, instruments of comparable quality as determined by the Board of Trustees of the Fund and instruments fully collateralized by such obligations.

 U.S. government securities – securities issued by the government of the United States, its agencies and instrumentalities.

The Reserve Liquid Performance Money Market Fund will principally invest in obligations of U.S. banking institutions that are members of the FDIC and deposit-type obligations, such as negotiable certificates of deposit and time deposits, bankers' acceptances and securities backed by letters of credit of U.S. banks, foreign banks, foreign branches of U.S. banks and U.S. branches of foreign banks (*Eurodollar obligations and Yankeedollar obligations*) located in major industrialized nations in Western Europe and in other countries such as Australia and Canada, which banks have, at the time of the investment, more than \$25 billion in total assets or the equivalent in other currencies. The Reserve Liquid Performance Money Market Fund may invest more than 25% of its assets in bank obligations.

- Eurodollar obligations dollar-denominated debt obligations issued by foreign branches or subsidiaries of U.S. banks and by foreign banks.
- ♦ Yankeedollar obligations dollar-denominated debt obligations issued by U.S. branches or subsidiaries of foreign banks.

The Reserve Liquid Performance Money Market Fund may also invest in municipal obligations. Municipal obligations include debt obligations issued to obtain funds for various public purposes, including construction of a wide range of public facilities, refunding of outstanding obligations, and obtaining of funds for general operating expenses and loans to other public institutions and facilities. In addition, certain types of industrial development bonds are issued by or on behalf of public authorities to finance various facilities operated for private profit.

The Reserve Liquid Performance Money Market Fund may invest its assets in affiliated and unaffiliated money market funds, subject to applicable Securities and Exchange Commission ("SEC") rules. The portion of the Fund's assets invested in money market funds will vary based on market conditions.

**Repurchase Agreements.** Each of the Funds may invest in repurchase agreements but will limit them to those banks and securities dealers who are deemed creditworthy pursuant to guidelines adopted by the Trustees. The U.S. Treasury Fund will further limit its investment in repurchase agreements to 5% of its total net assets, except for temporary or emergency purposes, and to those whose underlying obligations are backed by the full faith and credit of the United States. Securities subject to repurchase agreements will be segregated and will be monitored to ensure that the market value of the securities plus any accrued interest will at least equal the repurchase price.

*Credit Quality.* The Funds may invest in securities rated in one of the two highest short-term ratings, generally by two of the nationally recognized statistical rating organizations. Securities that are not rated may also be purchased by the Primary Fund and Reserve Liquid Performance Money Market Fund, provided the investment adviser determines them to be of comparable quality pursuant to guidelines established by the Trustees.

*Maturity.* The average maturity of each Fund's securities portfolio will not be more than 90 days. In addition, the Funds will not purchase securities with maturities of

more than 762 days (25 months) for securities issued or guaranteed by the U.S. Government, as to principal and interest, or 397 days (13 months) for other securities. The Primary and Reserve Liquid Performance Funds may at times purchase municipal floating rate and variable rate demand obligations, normally having stated maturities in excess of one year, but which permit the holder to demand payment of principal and accrued interest at any time, or at specified intervals not exceeding one year, usually upon not more than seven (7) days' notice. Each Fund will not invest more than 10% of the value of its net assets in floating or variable rate demand bonds for which there is no secondary market if the demand feature on such municipal obligations requires more than seven (7) days' notice.

**Disclosure of Portfolio Holdings.** A description of each Fund's policies and procedures with respect to the disclosure of portfolio holdings is available in the Statement of Additional Information.

#### **Principal Risks**

The Funds are money market mutual funds that seek to maintain a \$1.00 price per share. An investment in a Fund is not insured or guaranteed by the U.S. government, FDIC or any other government agency. Although each Fund seeks to preserve the value of your investment at \$1.00 per share, it is possible to lose money by investing in a Fund. Each Fund has maintained a constant share price since inception, and will strive to continue to do so. The value of each Fund's net assets may change based on changes in market, economic, political and financial developments. The following factors could reduce the income or capital gains received on a Fund's portfolio and therefore the Fund's yield:

- *Interest Rate Risk.* Most of the Funds' performance depends on interest rates, and when interest rates fall, the Funds' yields will typically fall as well. When interest rates go up, the value of an investment in debt securities generally goes down. When interest rates are rising, the value of long-term debt securities generally goes down more than the value of the short term securities in which the Funds invest. In addition, as investments mature, the proceeds may be reinvested at rates that are lower than levels previously earned.
- Credit Quality Risk. Overall, a decline in the credit quality of an issuer, or of
  the provider of a credit support or maturity-shortening structure for a security,
  can cause the value of a money-market security to decrease.
- *Returns.* Because money market funds may only invest in securities with a lower level of risk, over time they may produce lower returns than investments in stocks or bonds, which entail higher levels of risk.
- *Banking Industry Risks*. The Primary Fund and the Reserve Liquid Performance Money Market Fund are also subject to the risk associated with the banking industry, including interest rate risk, credit risk and regulatory developments risk.

• Suitability. Different investors have different investment goals. Investments in money market funds provide greater security and liquidity than other types of investments but do not usually offer as high a rate of return. The Funds are not intended to be a balanced investment program. They are intended to provide professional management for your cash and a convenient way to gain interest income as part of a diversified portfolio.

The Funds are also subject to the risks associated with the types of securities held:

- Asset-Backed Securities. Asset-backed securities that are subject to
  prepayment may lose more value due to changes in interest rates than will other
  debt securities, especially during periods when those rates are declining.
- Repurchase Agreement Risk. Repurchase agreements involve the risk that the other party may default on its obligations, which may cause delays, losses and restrictions on a Fund's ability to dispose of the underlying securities.
- Foreign Securities. Eurodollar and Yankeedollar investments involve certain risks that are different from investments in domestic obligations of U.S. banks. These risks may include unfavorable political and economic developments, possible withholding taxes, higher transaction costs, seizure of foreign deposits, currency controls or other governmental restrictions that might affect payment of principal or interest. In addition, foreign banks are not regulated by U.S. banking authorities and are generally not bound by financial reporting standards comparable to U.S. banks.

The Primary and Reserve Liquid Performance Money Market Funds are also subject to the risks associated with:

 Municipal Securities. Municipal securities can be significantly affected by economic and political changes, as well as uncertainties in the municipal market related to taxation, legislative changes or the rights of municipal security holders.

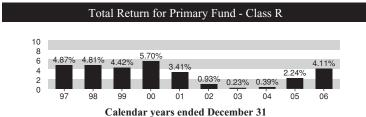
The Primary, U.S. Government and Reserve Liquid Performance Money Market Funds are also subject the risks associated with:

Reverse Repurchase Agreement Risk. Reverse repurchase agreements involve
the risk that the market value of the securities may be lower than the price at
which the Fund has agreed to repurchase them, or that the other party may fail
to return the securities at the agreed time. If the Fund is not able to recover the
securities and the value of the collateral held by the Fund is less than the value
of the securities, the Fund may experience a loss.

#### **Performance**

The bar charts and tables below provide an indication of the risks of investing in the Funds by showing changes in each Fund's performance from year to year. The bar charts show each Fund's annual total returns for Class R shares except for Liquid Performance Money Market Fund, which shows Liquidity Class I, for each of the last

10 calendar years or since inception. The tables show performance for each class of shares. After tax returns for other classes may vary. Past performance is not necessarily an indication of how a Fund will perform in the future.



During the periods shown above, the highest quarterly return was 1.44% for the quarter ended September 30, 2000, and the lowest quarterly return was 0.02% for the quarter ended March 31, 2004. The return for the period from January 1, 2007, to June 30, 2007, was 4.50%.

Average Annual Total Returns as of December 31, 2006	One Year	Five Years (Annualized)	Ten Years or Since Inception (Annualized)
Primary Fund Class R	4.11%	1.57%	3.04%
Primary Fund Investor Class III##	4.16%	n/a	2.12%*
Primary Fund Investor Class II##	4.37%	1.82%	1.92%**
Primary Fund Investor Class I##	4.42%	n/a	2.31%*
Primary Fund Class Treasurer's			
Trust	4.53%	1.97%	2.07%**
Primary Fund Liquidity Class V##	4.68%	2.13%	2.22%**
Primary Fund Liquidity Class IV##	4.79%	n/a	2.14%^^
Primary Fund Liquidity Class III##	4.93%	2.34%	2.44%**
Primary Fund Liquidity Class II ##	4.94%	n/a	3.15%#
Primary Fund Liquidity Class I##	5.12%	2.46%	2.50%†
Primary Fund Class Institutional	5.04%	n/a	2.81%^

Inception date is August 12, 2003.

<sup>\*\*</sup> Inception date is May 29, 2001.

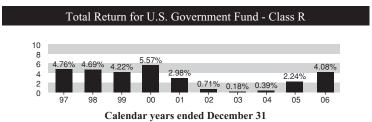
<sup>†</sup> Inception date is July 30, 2001.

Inception date is June 25, 2003.

<sup>^^</sup> Inception date is July 1, 2002.

<sup>#</sup> Inception date is February 17, 2004.

<sup>##</sup> Effective September 28, 2007, Classes 15, 20, 25, 35 and 45 were renamed Liquidity Class I, Liquidity Class II, Liquidity Class III, Liquidity Class IV and Liquidity Class V, respectively, and Classes 70, 75 and 95 were renamed Investor Class I, Investor Class II and Investor Class III, respectively.



During the periods shown above, the highest quarterly return was 1.41% for the quarter ended September 30, 2000, and the lowest quarterly return was 0.02% for the quarter ended March 31, 2004. The return for the period from January 1, 2007, to June 30, 2007, was 4.45%.

Average Annual Total Returns as of December 31, 2006	One Year	Five Years (Annualized)	Ten Years or Since Inception (Annualized)
U.S. Government Fund Class R U.S. Government Fund Class	4.08%	1.51%	2.91%
Treasurer's Trust U.S. Government Fund Liquidity	4.50%	1.91%	1.97%*
Class V### U.S. Government Fund Liquidity	4.65%	1.03%	2.11%*
Class III### U.S. Government Fund Liquidity	4.87%	2.27%	1.78%*
Class I### U.S. Government Fund Class	4.94%	n/a	2.54%†
Institutional	5.01%	n/a	3.19%##

<sup>\*</sup> Inception date is May 29, 2001.

<sup>†</sup> Inception date is November 18, 2002.

<sup>##</sup> Inception date is February 24, 2004.

<sup>###</sup> Effective September 28, 2007, Classes 15, 25 and 45 were renamed Liquidity Class I, Liquidity Class III and Liquidity Class V, respectively.

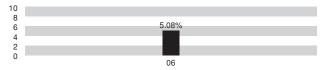


During the periods shown above, the highest quarterly return was 1.33% for the quarter ended December 31, 2000, and the lowest quarterly return was 0.02% for the quarter ended June 30, 2004. The return for the period from January 1, 2007, to June 30, 2007, was 4.09%.

Average Annual Total Returns as of December 31, 2006	One Year	Five Years (Annualized)	Ten Years or Since Inception (Annualized)
U.S. Treasury Fund Class R U.S. Treasury Fund Investor	3.76%	1.37%	2.77%
Class II###	4.02%	n/a	2.73%††
U.S. Treasury Fund Class	4.170/	1.750/	1.040/\$
Treasurer's Trust U.S. Treasury Fund Liquidity	4.17%	1.75%	1.84%*
Class V###	4.31%	n/a	2.29%†
U.S. Treasury Fund Liquidity			
Class III###	4.52%	n/a	2.49%†
U.S. Treasury Fund Class			
Institutional	4.67%	n/a	2.92%##

- \* Inception date is May 29, 2001.
- † Inception date is August 7, 2003.
- †† Inception date is August 16, 2004.
- ## Inception date is February 24, 2004.
- ### Effective September 28, 2007, Classes 25 and 45 were renamed Liquidity Class III and Liquidity Class V, respectively, and Class 75 was renamed Investor Class II.

## Total Return for Reserve Liquid Performance Money Market Fund - Liquidity Class I



Calendar year ended December 31

During the periods shown above, the highest quarterly return was 1.34% for the quarter ended December 31, 2006, and the lowest quarterly return was 1.13% for the quarter ended March 31, 2006. The return for the period from January 1, 2007, to June 30, 2007, was 5.53%.

Average Annual Total Returns as of December 31, 2006	One Year	Five Years (Annualized)	Ten Years or Since Inception (Annualized)
Reserve Liquid Performance Money Market Fund Class Treasurer's Trust Reserve Liquid Performance	n/a	n/a	5.29%*
Money Market Fund Liquidity Class I#	n/a	n/a	5.08%**

- \* Inception date December 7, 2006.
- \*\* Inception date January 11, 2006.

**Shareholder Fees\*** 

# Effective September 28, 2007, Class 15 was renamed Liquidity Class I.

For the Funds' current yields, call toll-free 800-637-1700 or visit our Web site at www.TheR.com.

#### Fees & Expenses

Each Fund, except the Reserve Liquid Performance Money Market Fund, offers several different classes of shares with different minimum investment requirements and different services. Class Institutional, Liquidity Class I, Liquidity Class II, Liquidity Class IV, which are designed for institutional investors, have higher minimum investments and fewer services than Class Treasurer's Trust, Investor Class I, Investor Class II, Investor Class III and Class R, which are designed for individual investors. Some classes are available only through certain financial intermediaries. The Reserve Liquid Performance Money Market Fund offers Liquidity Class I and Class Treasurer's Trust shares.

You may pay the fees and expenses, described in the table below, if you buy and hold the indicated classes of Fund shares. The Funds are no-load funds, meaning that there are no sales charges (loads) or exchange fees associated with an investment in any Fund.

#### Primary Fund

(Fees paid directly from your investment)	Class R	Investor Class III	Investor Class II	Investor Class I	Class Treasurer's Trust	Liquidity Class V
Shareholder Transaction Fees** Redemption Fees**	None None	None None	None None	None None	None None	None None
Annual Fund Operating Expenses (Expenses that are deducted from Fund assets)						
Management Fee*** Distribution and Service (12b-1 fee) Other Expenses†	0.81% 0.25% None	0.76% 0.25% None	0.56% 0.25% None	0.51% 0.25% None	0.61% None None	0.46% None None
Total Annual Fund Operating Expenses	1.06%	1.01%	0.81%	0.76%	0.61%	0.46%

## Primary Fund (continued)

Shareholder Fees*					
(Fees paid directly	Liquidity	Liquidity	Liquidity	Liquidity	Class
from your investment)	Class IV	Class III	Class II	Class I	<b>Institutional</b>
Shareholder Transaction Fees**	None	None	None	None	None
Redemption Fees**	None	None	None	None	None
<b>Annual Fund Operating Expenses</b>					
(Expenses that are deducted					
from Fund assets)					
Management Fee***	0.36%	0.26%	0.21%	0.16%	0.13%
Distribution and Service (12b-1 fee	) None	None	None	None	None
Other Expenses†	None	None	None	None	None
Total Annual Fund Operating					
Expenses	0.36%	0.26%	0.21%	0.16%	0.13%

## U.S. Government Fund

## Shareholder Fees\*

					Class	
(Fees paid directly		Investor	Investor	Investor	Treasurer's	Liquidity
from your investment)	Class R	Class III	Class II	Class I	Trust	Class V
Shareholder Transaction Fees**	None	None	None	None	None	None
Redemption Fees**	None	None	None	None	None	None
<b>Annual Fund Operating Expenses</b>						
(Expenses that are deducted						
from Fund assets)						
Management Fee***	0.81%	0.76%	0.56%	0.51%	0.61%	0.46%
Distribution and Service (12b-1 fee)	0.25%	0.25%	0.25%	0.25%	None	None
Other Expenses†	None	None	None	None	None	None
Total Annual Fund Operating						
Expenses	1.06%	1.01%	0.81%	0.76%	0.61%	0.46%

	Sh	are	hol	der l	Fees*
--	----	-----	-----	-------	-------

(Fees paid directly	Liquidity	Liquidity	Liquidity	Liquidity	Class
from your investment)	Class IV	Class III	Class II	Class I	<b>Institutional</b>
Shareholder Transaction Fees**	None	None	None	None	None
Redemption Fees**	None	None	None	None	None
<b>Annual Fund Operating Expenses</b>					
(Expenses that are deducted					
from Fund assets)					
Management Fee***	0.36%	0.26%	0.21%	0.16%	0.13%
Distribution and Service (12b-1 fee)	None	None	None	None	None
Other Expenses†	None	None	None	None	None
Total Annual Fund Operating					
Expenses	0.36%	0.26%	0.21%	0.16%	0.13%

## U.S. Treasury Fund

Shareholder Fees*						
					Class	
(Fees paid directly		Investor	Investor	Investor	Treasurer's	Liquidity
from your investment)	Class R	Class III	Class II	Class I	Trust	Class V
Shareholder Transaction Fees**	None	None	None	None	None	None
Redemption Fees**	None	None	None	None	None	None
<b>Annual Fund Operating Expenses</b>						
(Expenses that are deducted						
from Fund assets)						
Management Fee***	0.81%	0.76%	0.56%	0.51%	0.61%	0.46%
Distribution and Service (12b-1 fee)	0.25%	0.25%	0.25%	0.25%	None	None
Other Expenses†	None	None	None	None	None	None
Total Annual Fund Operating						
Expenses	1.06%	1.01%	0.81%	0.76%	0.61%	0.46%
Shareholder Fees*						
(Fees paid directly	Liquidity	Liquidity	Liquidity	Liquidity	Class	
from your investment)	Class IV	Class III	Class II	Class I	Institutional	
Shareholder Transaction Fees**	None	None	None	None	None	
Redemption Fees**	None	None	None	None	None	
<b>Annual Fund Operating Expenses</b>						
(Expenses that are deducted						
from Fund assets)						
Management Fee***	0.36%	0.26%	0.21%	0.16%	0.13%	
Distribution and Service (12b-1 fee)	None	None	None	None	None	
Other Expenses†	None	None	None	None	None	
Total Annual Fund Operating						
Expenses	0.36%	0.26%	0.21%	0.16%	0.13%	

## Reserve Liquid Performance Money Market Fund

## $\underline{Shareholder\ Fees^*}$

	Class					
(Fees paid directly	Treasurer's	Liquidity	Liquidity	Liquidity	Liquidity	Liquidity
from your investment)	Trust	Class V	Class IV	Class III	Class II	Class I
Shareholder Transaction Fees**	None	None	None	None	None	None
Redemption Fees**	None	None	None	None	None	None
<b>Annual Fund Operating Expenses</b>						
(Expenses that are deducted						
from Fund assets)						
Management Fee***	0.61%	0.46%	0.36%	0.26%	0.21%	0.16%
Distribution and Service						
(12b-1 fee)	None	None	None	None	None	None
Other Expenses†	None	None	None	None	None	None
Total Annual Fund Operating						
Expenses††	0.61%	0.46%	0.36%	0.26%	0.21%	0.16%

- \* The fees and expenses provided herein are based on the "Comprehensive Management Fee" approved by shareholders on June 26, 2007 and effective as of July 16, 2007.
- \*\* The Funds may charge the following fees to a limited number of shareholders depending on their particular circumstance or special services requested or provided: A monthly "Low Balance Fee" (currently \$15) may be imposed on accounts (other than IRA accounts) with a monthly average account balance of less than \$100,000 for Class Institutional, Liquidity Class I, Liquidity Class II, Liquidity Class IV, Liquidity Class IV, Liquidity Class V, Investor Class I and Investor Class II, less than \$10,000 for Investor Class III and less than \$1,000 for Class Treasurer's Trust and Class R, in which no shareholder activity has occurred for the past 12 consecutive months. A fee of \$2 may be charged on redemption checks for less than \$100 for Class R and Investor Class II shares and a fee of \$100 may be charged on redemption checks for less than \$100,000 for shares of all other classes. Wire redemption fees, "stop payment" fees, returned check fees, overdraft fees or other fees for specific extra services may also be charged. These fees may be changed or discontinued at any time and may be reduced or waived under certain circumstances.
- \*\*\* The Funds pay a "Comprehensive Management Fee" that includes the advisory fee, all administrative and customary operating expenses of the Fund, as well as shareholder liaison services (such as responding to inquiries and providing information on investments), record keeping charges, accounting expenses, transfer agent costs, and the expenses of preparing, printing and mailing shareholder reports and prospectuses. The Comprehensive Management Fee does not include Other Expenses (see below). The advisory fee of 0.08% of the "Comprehensive Management Fee" is the same for all share classes.
- † Other Expenses include interest charges, taxes, brokerage fees and commissions, extraordinary legal and accounting fees and other extraordinary expenses including expenses incurred in connection with litigation proceedings, other claims and the legal obligations of the Trust to indemnify its trustees, officers, employees, shareholders, distributors and other agents of the Trust, payments made pursuant to the Trust's Distribution Plan, the compensation of the chief compliance officer and related expenses, and the fees and expenses of the Trustees who are not "interested persons" of the Adviser as defined in the Investment Company Act of 1940 ("Independent Trustees"), including the fees of the independent counsel of the Independent Trustees. It is estimated that these fees and expenses will be less than 0.005% for each Fund.
- The Adviser has agreed to voluntarily waive expenses or reimburse the Reserve Liquid Performance Money Market Fund until January 31, 2008 to the extent that the Total Annual Operating Expenses for Class 15 (currently Liquidity Class I) shares exceed 0.15%, for Class 20 (currently Liquidity Class II) shares exceed 0.20%, for Class 25 (currently Liquidity Class III) shares exceed 0.25%, for Class 35 (currently Liquidity Class IV) shares exceed 0.35%, and for Class 45 (currently Liquidity Class V) shares exceed 0.45%. The Adviser reserves the right to seek recovery, such recovery being subject to the approval of the Board of Trustees, in subsequent periods, of any excess reimbursement or contingent waiver allowed to the Fund for a period of not more than three fiscal years. If the Fund invests in an affiliated money market fund, it will reduce the fees and expenses payable by Fund investors by the amount of fees and expenses charged by that affiliated fund. If the Fund invests in an unaffiliated money market fund, shareholders would bear both their proportionate share of fees and expenses in the Fund (including investment advisory fees) and, indirectly, the fees and expenses of such money market fund (including investment advisory fees of that fund). For the fiscal year ended May 31, 2007, the Adviser waived or reimbursed the Funds 0.14% of its Comprehensive Management Fee for the Class 15 (currently Liquidity Class I) shares and 0.59% for the Class Treasurer's Trust shares of the Reserve Liquid Performance Money Market Fund.

**Example:** This example is intended to help you compare the cost of investing in the Funds with the cost of investing in other mutual funds. The example should not be considered indicative of future investment returns and operating expenses, which may be more or less than those shown. This example assumes that you invest \$10,000 in a Fund for the time periods indicated and then redeem all of your shares at the end of those periods. The example also assumes that your investment has a 5% return each year and that each Fund's operating expenses remain the same. The expenses would be the same whether you redeemed your shares at the end of each period or not.

Although your actual costs may be higher or lower, based on these assumptions your costs would be:

costs would be:								
Primary Fund		One Year	Three Year	Five Year	Ten Year			
	Class Institutional	\$13.33	\$41.95	\$73.43	\$166.56			
	Liquidity Class I	\$16.40	\$51.62	\$90.32	\$204.71			
	Liquidity Class II	\$21.53	\$67.71	\$118.43	\$268.03			
	Liquidity Class III	\$26.65	\$83.79	\$146.48	\$331.06			
	Liquidity Class IV	\$36.90	\$115.91	\$202.40	\$456.21			
	Liquidity Class V	\$47.15	\$147.95	\$258.09	\$580.16			
	Class Treasurer's Trust	\$62.53	\$195.90	\$341.20	\$763.86			
	Investor Class I	\$77.90	\$243.70	\$423.80	\$944.92			
	Investor Class II	\$83.03	\$259.61	\$451.22	\$1,004.69			
	Investor Class III	\$103.53	\$323.05	\$560.33	\$1,240.90			
	Class R	\$108.65	\$338.87	\$587.47	\$1,299.24			
U.S. Gov	ernment Fund	One Year	Three Year	Five Year	Ten Year			
	Class Institutional	\$13.33	\$41.95	\$73.43	\$166.56			
	Liquidity Class I	\$16.40	\$51.62	\$90.32	\$204.71			
	Liquidity Class II	\$21.53	\$67.71	\$118.43	\$268.03			
	Liquidity Class III	\$26.65	\$83.79	\$146.48	\$331.06			
	Liquidity Class IV	\$36.90	\$115.91	\$202.40	\$456.21			
	Liquidity Class V	\$47.15	\$147.95	\$258.09	\$580.16			
	Class Treasurer's Trust	\$62.53	\$195.90	\$341.20	\$763.86			
	Investor Class I	\$77.90	\$243.70	\$423.80	\$944.92			
	Investor Class II	\$83.03	\$259.61	\$451.22	\$1,004.69			
	Investor Class III	\$103.53	\$323.05	\$560.33	\$1,240.90			
	Class R	\$108.65	\$338.87	\$587.47	\$1,299.24			
U.S. Trea	sury Fund	One Year	Three Year	Five Year	Ten Year			
	Class Institutional	\$13.33	\$41.95	\$73.43	\$166.56			
	Liquidity Class I	\$16.40	\$51.62	\$90.32	\$204.71			
	Liquidity Class II	\$21.53	\$67.71	\$118.43	\$268.03			
	Liquidity Class III	\$26.65	\$83.79	\$146.48	\$331.06			
	Liquidity Class IV	\$36.90	\$115.91	\$202.40	\$456.21			
	Liquidity Class V	\$47.15	\$147.95	\$258.09	\$580.16			
	Class Treasurer's Trust	\$62.53	\$195.90	\$341.20	\$763.86			
	Investor Class I	\$77.90	\$243.70	\$423.80	\$944.92			
	Investor Class II	\$83.03	\$259.61	\$451.22	\$1,004.69			
	Investor Class III	\$103.53	\$323.05	\$560.33	\$1,240.90			
	Class R	\$108.65	\$338.87	\$587.47	\$1,299.24			

Reserve Liquid Performance	
Money Market Fund	

larket Fund	One Year	Three Year	Five Year	Ten Year		
Liquidity Class I	\$16.40	\$51.62	\$90.32	\$204.71		
Class Treasurer's Trust	\$62.53	\$195.90	\$341.20	\$763.86		

## **Fund Management**

The Investment Adviser. The investment adviser for the Funds is Reserve Management Company, Inc. ("RMCI"), 1250 Broadway, New York, NY 10001-3701. RMCI has provided investment advice to investment companies within the Reserve family of funds since November 15, 1971. As of August 31, 2007, RMCI had over \$47 billion in assets under management. RMCI manages each Fund, subject to policies adopted by the Trustees of the Trust, under the terms of an Investment Management Agreement with the Trust, on behalf of each Fund. The Investment Management Agreement provides that RMCI will furnish continuous investment advisory and other management and administrative services to each Fund. For its services each Fund pays RMCI a comprehensive management fee at an annual rate, based on the average daily net assets of each outstanding class of the Fund's shares, according to the following schedule:

Class	Investor	Treasurer's	Investor	Investor	Liquidity	Liquidity	Liquidity	Liquidity	Liquidity	Class
R	Class III	Trust	Class II	Class I	Class V	Class IV	Class III	Class II	Class I	<b>Institutional</b>
0.81%	0.76%	0.61%	0.56%	0.51%	0.46%	0.36%	0.26%	0.21%	0.16%	0.13%

A discussion regarding the basis for the approval by the Board of Trustees of the Investment Management Agreement will be available in each Fund's Semi-Annual Report to Shareholders for the period ending November 30, 2007.

*The Distributor.* The Funds' distributor, Resrv Partners, Inc. ("Resrv"), 1250 Broadway, New York, NY 10001, is an affiliate of RMCI. The Trust, on behalf of the Funds, has adopted a Rule 12b-1 Distribution Plan (the "Plan"), in respect to Class R, Investor Class I, Investor Class II and Investor Class III, which allows each of those classes of each Fund to pay fees for the sale and distribution of its shares. The distribution fee is 0.25% per year of each class's average net assets. Since this fee is paid out of the respective class's assets on an on-going basis, over time this fee will increase the cost of your investment in those classes and may cost you more than paying other types of sales charges.

#### **How to Buy Shares**

Share Classes. Presently, the Funds each offer eleven share classes, except for the Reserve Liquid Performance Money Market Fund which may offer six share classes. Class Institutional, Liquidity Class I, Liquidity Class II, Liquidity Class III, Liquidity Class IV and Liquidity Class V are designed for institutional investors, and Class Treasurer's Trust, Investor Class I, Investor Class II, Investor Class III and Class R are designed for individual investors. Presently, the Reserve Liquid Performance Money Market Fund offers Liquidity Class I and Treasurer's Trust shares. You will need to decide on a share class to purchase before making your initial investment. Some classes are available only through certain financial intermediaries. Not all classes are currently available for each Fund. Please contact The Reserve before you invest.

**Account Ownership.** You will also need to specify whether you wish to open a corporate account, a joint account or an individual account. When an account is registered jointly in the names of two people, either person is entitled to redeem any or all of the shares in the account. The Account Application provides that each party to a joint account will indemnify the Fund for actions taken on the instructions of the other party. The Funds will not be responsible for actions taken by either party with respect to this type of account.

How Fund Shares Are Priced. Investors pay no sales charges to invest in the Funds. The price you pay for a share of a Fund, and the price you receive upon selling or redeeming a share of a Fund, is the Fund's net asset value (NAV) per share for that class of shares, reduced for any applicable redemption fee. The net asset value per share is calculated by taking the total value of assets of each share class, subtracting its liabilities, and then dividing by the number of shares of that class that are issued and outstanding. Each Fund uses the amortized cost method of valuing its securities, which is a standard calculation that does not take into account unrealized gains or losses.

Calculation of Net Asset Value. Each Fund's NAV is calculated as of its cut-off time for accepting purchase orders and redemption requests (the "cut-off time"). The cutoff time is 5:00 p.m. Eastern Time for the Primary Fund, the U.S. Government Fund and the Reserve Liquid Performance Money Market Fund and 2:00 p.m. Eastern Time for the U.S. Treasury Fund. Generally, the NAV is not calculated and purchase and redemption orders are not accepted on days that the New York Stock Exchange ("NYSE") is closed, except for Good Friday. The NYSE is not open for trading on New Year's Day, Martin Luther King, Jr. Day, Presidents' Day, Good Friday, Memorial Day, Independence Day, Labor Day, Thanksgiving Day and Christmas Day. In addition, the NAV is not calculated and orders are not accepted on Columbus Day and Veterans Day when banks are closed. However, the NAV may be calculated and purchase and redemption orders accepted on any such day if RMCI determines it is in the shareholders' interests to do so. Your order will be priced at the next NAV calculated after your order is received by a Fund or by an authorized financial intermediary who has a sales agreement with Resrv Partners, Inc., the Funds distributor. No purchase of shares will be modified or cancelled after the cut-off time set for calculating the Funds' NAV. The NAV for each class of a Fund's shares is

computed by dividing the value of the net assets of the class by the number of outstanding shares of such class. The valuation of a Fund's portfolio securities is based upon their amortized cost and does not take into account unrealized gains or losses. This method values a security at its cost and thereafter assuming a constant amortization or accretion to maturity of any discount or premium, regardless of the impact of fluctuating interest rates on the market value of the security. While this method provides certainty in valuation, there may be some periods during which the value of a security determined by the amortized cost method would be higher or lower than the price the Fund would receive if it sold the security.

The Trustees have established procedures designed to stabilize, to the extent reasonably possible, each Fund's price per share as computed for the purpose of sales and redemptions at \$1.00. RMCI will report to the Trustees any deviations of more than 0.25% from the Funds' net asset value calculated using the amortized cost basis. In the event the Trustees determine that a deviation exists which may result in material dilution or other unfair results to new investors or existing shareholders, the Fund will take such corrective action as it regards as necessary and appropriate, including the sale of portfolio instruments prior to maturity to realize capital gains or losses or to shorten average portfolio maturity; withholding dividends; or establishing a net asset values per share solely by using available market quotations. The Funds cannot guarantee that their respective net asset value will remain at \$1.00 per share, although the NAV of each Fund has done so since inception.

**Minimum Investments.** Different classes of the Funds are subject to a different minimum initial investment and minimum subsequent investment. The investment minimums may be reduced or waived in certain circumstances and may be changed by a Fund at any time. The same minimums apply to the same share classes of each Fund. The minimum initial investment for each class is:

Share Class	Initial Minimum				
Class Institutional	\$35 million				
Liquidity Class I	\$20 million				
Liquidity Class II	\$15 million				
Liquidity Class III	\$10 million				
Liquidity Class IV	\$7 million				
Liquidity Class V	\$5 million				
Class Treasurer's Trust	None*				
Investor Class I	\$2 million				
Investor Class II	\$1 million				
Investor Class III	\$50,000				
Class R	None*				

<sup>\* \$1,000</sup> for an IRA

The minimum subsequent investment for each class is:

Share Class	Subsequent Minimum				
Class Institutional	\$2.5 million				
Liquidity Class I	\$1 million				
Liquidity Class II	\$500,000				
Liquidity Class III	None				
Liquidity Class IV	None				
Liquidity Class V	None				
Class Treasurer's Trust	None*				
Investor Class I	None				
Investor Class II	None				
Investor Class III	None				
Class R	None*				
* \$250.6 IDA	TVOIC				

\* \$250 for an IRA

**Payment for Shares.** All share purchases must be paid for in U.S. dollars. Foreign or travelers checks, cash, money orders, credit cards, credit card convenience checks, "starter" checks, or post-dated checks will not be accepted. In addition, in order to protect the Funds from check fraud, checks payable to third parties will not be accepted. An initial direct purchase must be accompanied by an Account Application. We are required by law to verify your identity. If the required information is not provided on your Account Application or cannot be verified, we may not be able to open an account or may close an account at any time. All payments for share purchases must be made by one of the two methods noted below:

- By check You may purchase shares with a check drawn on a U.S. bank, payable to The Reserve or payable to and endorsed by the accountholder. You must include your account number (or Taxpayer Identification Number) on your check. A fee (currently \$15) will be imposed if any check does not clear and, in addition, the investor will be liable for any loss the Fund incurs due to the returned check. Checks may be mailed or delivered to The Reserve, 1250 Broadway, 32nd Floor, New York, NY 10001-3701.
- By federal wire Call The Reserve at 800-637-1700, between 8:30 a.m. and 6:00 p.m. Eastern Time on any business day, or contact the firm from which you received this Prospectus, for specific instructions for purchasing shares by wire transfer.

Checks and wires which do not correctly identify the account to be credited may be returned or may delay the purchase of shares.

**Purchasing Shares with Securities.** Subject to the approval of the Trust, shares of a Fund may be purchased with liquid securities that are eligible for purchase by the Fund (consistent with the Fund's investment policies and restrictions) and that have a value that is readily ascertainable in accordance with the Trust's valuation policies. These transactions will be effected only if the Fund intends to retain the security in the

Fund as an investment. Assets purchased by a Fund in such a transaction will be valued in the same manner as they would be valued for purposes of pricing the Fund's shares if such assets were included in the Fund's assets at the time of purchase. The Trust reserves the right to amend or terminate this practice at any time.

Share Certificates. Share certificates are not issued by the Funds.

*Joint Ownership.* When an account is registered in the name of two people, either person is entitled to redeem shares in the account. The Trust assumes no responsibility to either owner for actions taken by the other with respect to an account so registered. The Account Application provides that persons who register their account jointly indemnify and hold the Trust harmless for actions taken by either party.

*Investments Through Third Parties.* Investments made through a third party such as a broker-dealer, financial institution or other financial intermediary, rather than directly with a Fund, may be subject to different policies and fees than those described here. Banks, brokers, financial advisers and financial supermarkets may charge transaction fees and may set different minimum investments or limitations on buying or selling shares. You should consult a representative of the financial intermediary for more information.

Investments Through the Exchange Privilege. A shareholder may exchange Fund shares for shares of the same class of other Reserve funds, on any day when the Fund's NAV is calculated, by calling 800-637-1700. Any new account established through an exchange will have the same privileges as the original account (provided such privileges are available). Exchange requests must be received by each Fund's cut-off time in order be effected at each fund's respective NAV's on that day. Exchange requests received after the cut-off time of either fund will be effected on the next day on which the Funds' NAV is calculated.

Exchanges are available by telephone, if you completed the "Redemption Instructions" or "Redemptions and Exchanges by Telephone" information on your Account Application to authorize telephone exchanges. Unless such authorization is withheld, a Fund will honor any telephone requests that the Fund deems to be valid. To reduce the risk of unauthorized or fraudulent instructions, all telephone exchange requests will be recorded. The Funds may also require the use of a password or other form of personal identification. A Fund may refuse a telephone exchange if it reasonably believes that the instructions are not genuine or if there appear to be other irregularities regarding the request. During periods of volatile economic and market conditions, a shareholder may have difficulty making an exchange request by telephone, in which case an exchange request would have to be made in writing.

Exchanges of shares of one fund for shares of another fund is a taxable event and may result in a gain or loss for federal income tax purposes. The exchange privilege may not be available to clients of some intermediaries, and some intermediaries may impose additional or different conditions on exchanges by their clients.

You should carefully read the current Prospectus of the fund into which you would like to exchange. There is currently no fee for exchanges among funds in the Reserve family of funds. The Funds may change or discontinue the exchange privilege at any time.

Reserve Automatic Asset-Builder Plan. You may make automatic purchases of Class Treasurer's Trust, Investor Class I, Investor Class II, Investor Class III and Class R shares of a Fund by having a fixed dollar amount (\$25 minimum) transferred into your Reserve account on a regular basis from a checking, NOW, or bank money market deposit account or from a U.S. government distribution such as social security, a federal salary, certain veterans' benefits, or other regular payments from the federal government. You may also purchase shares automatically by arranging for all or a specified amount of your salary to be deposited directly into your Reserve account. Please call The Reserve at 800-637-1700 or visit our Web site at www.TheR.com for an application.

**Right to Refuse Purchases and Exchanges.** The Funds reserve the right to refuse any purchase or exchange request for any reason.

Anti-Money Laundering Requirements. Each Fund is subject to the Uniting and Strengthening America by Providing Appropriate Tools Required to Intercept and Obstruct Terrorism (USA PATRIOT ACT) Act of 2001 (the "Patriot Act"). The Patriot Act is intended to prevent the use of the U.S. financial system in furtherance of money laundering, terrorism or other illicit activities. Pursuant to requirements under the Patriot Act, a Fund may request information from shareholders to enable it to form a reasonable belief that it knows the true identity of its shareholders. This information will be used to verify the identity of investors or, in some cases, the status of financial advisers; it will be used only for compliance with the requirements of the Patriot Act. Each Fund reserves the right to reject purchase orders from persons who have not submitted information sufficient to allow the Fund to verify their identity. Each Fund also reserves the right to redeem any amounts in the Fund from persons whose identity it is unable to verify on a timely basis. It is each Fund's policy to cooperate fully with appropriate regulators in any investigations conducted with respect to potential money laundering, terrorism or other illicit activities.

#### **How to Sell Shares**

You may redeem your shares on each day that the Funds' NAV is calculated. Shares will be redeemed at the next NAV determined after a proper redemption request, by telephone or in writing, is received by a Fund, or by an authorized financial intermediary. Redemption requests received after the cut-off time for the calculation of a Fund's NAV on any day will be redeemed at the net asset value calculated on the next business day.

Redemption proceeds can be paid by check or wire transfer. When redeeming recently purchased shares, please be aware that if a Fund has not yet collected payment for the shares you are selling, it will delay sending the proceeds until it has collected payment (usually not more than ten business days). The Funds may suspend the redemption of shares for over seven days if trading is restricted on the NYSE, if an emergency is declared by the SEC or if otherwise permitted by SEC order.

A service fee of \$2 may be charged on redemption checks for less than \$100 for Class R and Investor Class II shares and a fee of \$100 may be charged on redemption checks for less than \$100,000 for shares of all other classes. A wire redemption fee

may be charged according to the following schedule. Service fees may be waived under certain conditions.

Class	Fee	On Amounts Less Than				
Class Institutional	\$10	\$750,000				
Liquidity Class I	\$100	\$500,000				
Liquidity Class II	\$100	\$100,000				
Liquidity Class III	\$100	\$100,000				
Liquidity Class IV	\$100	\$100,000				
Liquidity Class V	\$100	\$100,000				
Class Treasurer's Trust	\$100	\$100,000				
Investor Class I	\$100	\$100,000				
Investor Class II	\$10	\$10,000				
Investor Class III	\$100	\$100,000				
Class R	\$10	\$10,000				

The Funds assume no responsibility for delays in the receipt of wired or mailed payments. Each Fund's NAV is not calculated and redemption requests are not accepted on days the Federal Reserve is closed.

Telephone Requests. If you completed the "Redemptions and Exchanges by Telephone" or "Redemption Instructions" information on your Account Application, you may redeem your shares by calling the Funds at 800-637-1700. Telephone redemptions will be sent to the bank or brokerage account designated on the shareholder's Account Application. To change your designated brokerage or bank account, contact the firm through which you purchased your Fund shares, or, if you purchased your shares directly from the Funds, send a written request to the Funds with a medallion signature guarantee. Telephone redemptions may also be sent to your home address provided that the Fund's records do not indicate that it has been changed within thirty (30) days of such redemption request. Each Fund reserves the right to record telephone calls and to refuse a telephone redemption if it reasonably believes that the instructions are not genuine or if there appear to be other irregularities regarding the request. Unless you did not sign up for telephone privileges or a Fund fails to take reasonable measures to verify the request, the Fund will not be liable for any unauthorized telephone redemption, or for any loss, cost or expense for acting upon telephone instructions.

**Written Requests.** When making a redemption request in writing, please include your account number, the Fund name, either the dollar amount or the number of shares you want to redeem, where the proceeds are to be sent or deposited, whether the redemption is to be made by check or by wire transfer and the name(s) and signature(s) of all accountholders. A medallion signature guarantee will also be required for the types of redemptions listed below. If you are redeeming shares held in

an Individual Retirement Account (IRA), please call the Funds for information regarding the applicable withholding requirements.

*Medallion Signature Guarantees.* The following types of redemptions require written instructions and a medallion signature guarantee:

- the redemption is for more than \$10,000 and the redemption proceeds are not being sent to the designated bank or brokerage account; or
- the account address has been changed within the past 30 days; or
- the redemption proceeds are to be sent to someone other than the account owner at the address of record.

Medallion signature guarantees are designed to protect both you and the Funds from fraud and reduce the risk of loss. A medallion signature guarantee can be obtained from most banks, credit unions or savings associations, or from broker-dealers, national securities exchanges or clearing agencies deemed eligible by the SEC. Notaries cannot provide medallion signature guarantees. Joint account owners need only provide a medallion signature guarantee for one of the account's registered owners.

**Redemptions Through Third Parties.** If you purchased or hold your Fund shares through a financial intermediary, you should contact a representative of the financial intermediary for information about selling your shares. Redemptions through a financial intermediary may involve that firm's own redemption minimums, services fees, or other requirements, which may be different from those described here. Under certain circumstances, a Fund may assist a third party in the collection of any such fees.

**Redemptions Through the Exchange Privilege.** A shareholder may exchange Fund shares for shares of the same class of other Reserve funds, on any day when the Fund's NAV is calculated, by calling 800-637-1700. Any new account established through an exchange will have the same privileges as the original account (provided such privileges are available). Exchange requests must be received by each Fund's cut-off time in order be effected at the two funds' respective NAV's on that day. Exchange requests received after the cut-off time of either fund will be effected on the next day on which the Funds' NAV is calculated.

Exchanges are available by telephone if you completed the "Redemption Instructions" or "Redemptions and Exchanges by Telephone" information on your Account Application to authorize telephone exchanges. Unless such authorization is withheld, a Fund will honor any telephone requests that the Fund deems to be valid. To reduce the risk of unauthorized or fraudulent instructions, all telephone exchange requests will be recorded. The Funds may also require the use of a password or other form of personal identification. A Fund may refuse a telephone exchange if it reasonably believes that the instructions are not genuine or if there appear to be other irregularities regarding the request. During periods of volatile economic and market conditions, a shareholder may have difficulty making an exchange request by telephone, in which case an exchange request would have to be made in writing.

Exchanges of the shares of one fund for the shares of another fund is a taxable event and may result in a gain or loss for federal income tax purposes. The exchange privilege may not be available to clients of some Intermediaries, and some Intermediaries may impose additional or different conditions on exchanges by their clients.

You should carefully read the Prospectus of the fund into which you would like to exchange. There is currently no fee for exchanges among funds in the Reserve family of funds. The Funds may change or discontinue the exchange privilege at any time.

**Redemptions In Kind.** If the amount of a redemption request is large enough to affect a Fund's operations (for example, if the request is greater than the lesser of \$250,000 or 1% of the Fund's net asset value), the Fund reserves the right to make payment in portfolio securities rather than in cash ("redemption in kind"), without notice. A shareholder may incur transaction expenses in converting securities received into cash, as well as taxes on any capital gains from the sale as with any redemption.

Minimum Balance Requirement. Because of the expenses of maintaining shareholder accounts, if your account, other than an IRA, has an average monthly account balance of less than \$100,000 for Class Institutional, Liquidity Class I, Liquidity Class II, Liquidity Class IV, Liquidity Class V, Investor Class I and Investor Class II, less than \$10,000 for Investor Class III or less than \$1,000 for Class R and Class Treasurer's Trust, and there has been no shareholder activity in the account for the past 12 months, the Funds may, after 30 days notice, charge a monthly Low Balance Fee (currently \$15) or may redeem your shares and close the account. No account will be charged a fee or closed if the decline in balance is due to a decrease in share price. Some financial intermediaries may establish different minimum balances and fee amounts.

## **Frequent Purchases and Redemptions**

Each Fund is designed as an investment vehicle for short-term cash management and is intended to provide liquidity to shareholders. Purchases or sales of shares of the Funds, and exchanges between funds in the Reserve family of funds, should not be used to exploit short-term swings in the market. Frequent purchases and sales of Fund shares by investors may increase fund expenses and necessitate changes in portfolio management strategies. RMCI does not monitor or limit short-term trading activity in the Fund regardless of frequency. Accordingly, the Board has not approved any policies and procedures designed to limit this activity. However, the Fund reserves the right to and may reject or cancel a purchase or exchange order for any reason, including if, in RMCI's opinion, there appears to be a pattern of excessive trading by an investor in other funds in the Reserve family of funds. The Fund or an authorized financial intermediary will provide notification of such a rejection or cancellation within one business day of the placement of the order. The Funds may not be able to determine that a specific purchase, sale or exchange is short-term or excessive, particularly with respect to orders made through omnibus accounts or retirement plans, and may not be able to reject all such orders, although it is the Funds' intention to do so. Any limitation on a shareholder's ability to exchange shares will not affect such shareholder's ability to redeem his or her shares.

## shareholder services

#### **Shareholder Services**

The Funds offer a variety of shareholder services to make it more convenient to manage your account and to provide options to expand your investment opportunities. For more information on any of the following services, please call us at 800-637-1700 between 8:30 a.m. and 6:00 p.m. Eastern Time on any business day or visit our Web site at www.TheR.com. The following shareholder services are available to investors who hold their shares directly through The Reserve. These services may not be available through financial intermediaries, who may offer different services. If you are purchasing or if you hold your Fund shares through a financial intermediary, please consult a representative of the intermediary regarding what shareholder services are available.

**Reserve Easy Access.** <sup>™</sup> Easy Access is The Reserve's 24-hour toll-free telephone service that lets shareholders use a touch-tone phone for a variety of options, which include obtaining yields, account balances and check reorders. To use it, call 800-637-1700 and follow the instructions.

**Reserve Online Access.** SM You may access your account activity for the previous six months, current price information and other information through Online Access at <a href="https://www.TheR.com">www.TheR.com</a>. You must call The Reserve at 800-637-1700 to activate Online Access.

**Shareholder Communications.** An account statement is sent to each shareholder at least quarterly. Shareholders are advised to retain all account statements. Shareholders have a duty to examine their account statements and report any discrepancies to the Funds immediately. Failure to do so could result in the shareholder suffering a loss.

Additionally, shareholders receive an Annual Report, containing audited financial statements, and an unaudited Semi-Annual Report. Duplicate copies of shareholder communications, such as the Prospectus, Annual Report, and Semi-Annual Report, will not be sent to related accounts at a common address, unless we receive instructions to the contrary from you. Shareholders who are clients of some Intermediaries will receive an account statement combining transactions in Fund shares with account statements covering other brokerage or mutual fund accounts. If you would like to receive additional copies of these materials, please contact the Funds or the financial intermediary through which you purchased your Fund shares.

**Special Services.** The Funds may charge shareholder accounts for specific costs incurred in processing certain shareholder requests including, but not limited to, providing copies of shareholder checks and account statements from past periods, stop payment orders and providing special research services.

**Stop Payments.** Each Fund will honor stop payment requests on unpaid shareholder checks provided that it is advised of the correct check number, payee, check amount and date. Stop payment requests received by a Fund by the cut-off time will be effective the next business day. Oral stop payment requests are effective for fourteen (14) calendar days, at which time they will be cancelled unless confirmed in writing.

### shareholder services

Written stop payment requests will remain in effect for one year. A fee will be charged for this service.

The following services are available only to investors in Class Treasurer's Trust, Investor Class I, Investor Class II, Investor Class III, and Class R:

Reserve Automatic Asset-Builder Plan. The Asset Builder Plan enables you to make automatic share purchases by having a fixed dollar amount (\$25 minimum) transferred into your Reserve account on a regular basis from a checking, NOW, or bank money market deposit account or from a U.S. government distribution such as social security, a federal salary, certain veterans' benefits, or other regular payments from the federal government. You may also purchase shares automatically by arranging for all or a specified amount of your salary to be deposited directly into your Reserve account.

Reserve Automatic Transfer Plan. Me With the Automatic Transfer Plan, you may make free automatic transfers from your Fund account to the eligible checking, NOW or bank money market deposit account that you designate. You may choose to have dividends or distributions transferred to your designated account on a monthly basis or to have a specific dollar amount transferred to your designated account on a monthly, quarterly or annual basis. There is a \$25 minimum for these transfers. You may also have amounts transferred to your designated account from telephone redemptions of \$100 and over. To be eligible for these services, you must have an account with a balance of at least \$5,000, and submit an Automatic Transfer Plan application to the Fund.

Reserve Cash Performance Account. The Reserve Cash Performance Account (Reserve CPA®) offers a comprehensive package of services, including unlimited, nominimum checking, and detailed monthly statements. A Visa Gold Check Card (with ATM access) and the Reserve Airline Rewards Program are available for an annual fee. There is no monthly fee, but a \$1,000 minimum is required to open a Reserve CPA account.

Reserve Cash Performance Plus.<sup>SM</sup> The Reserve CPA "Plus" (CPA+) offers all of the services included with the CPA account, plus a year-end summary statement and a free Visa Platinum Check Card (with ATM access). The Reserve Airline Rewards Program is available for an annual fee. There is a monthly fee of \$5 and a \$5,000 minimum is required to open a CPA+ account.

**Reserve eChecking.**® Reserve eChecking is another way you can make redemptions from your account through check writing privileges. Reserve eChecking is an online bill payment service, which provides the ability to pay bills and more with point-and-click convenience. You will be charged a fee, currently \$4.95 per month, for unlimited transactions.

*Individual Retirement Accounts.* Investors may use a Fund as an investment for an Individual Retirement Account (IRA). For more information call 800-637-1700 between 8:30 a.m. and 6:00 p.m. Eastern Time on any business day or visit our Web site at www.TheR.com for an IRA Account Application.

## shareholder services

Reserve eDelivery. The Funds now offer electronic delivery of this Prospectus and other shareholder communications by eDelivery. In order to receive this service, you must register your account and provide us with e-mail information. Please call 800-637-1700 between 8:30 a.m. and 6:00 p.m. Eastern Time on any business day for more information or enroll online at www.TheR.com/eDelivery. You must provide a verifiable e-mail address to enroll. Reserve eDelivery may not be available if you hold your Fund shares through a broker-dealer or other financial intermediary. Contact a representative of the financial intermediary for more information.

Shareholder Service Policies. The Funds' policies concerning the shareholder services are subject to change from time to time. The Funds reserve the right to increase its minimum initial investment amount and to change the minimum account size subject to a Low Balance Fee or involuntary redemption. The Funds further reserve the right to impose service charges for other special services provided to individual shareholders including, but not limited to, fees for returned checks, stop payment orders on checks, and special research services. These fees may be changed or discontinued at any time and may be reduced or waived under certain circumstances.

## dividends & taxes

#### **Dividends & Taxes**

The following discussion is intended as general information only; it is not a complete analysis of the federal tax implications of an investment in a fund. Because each person's tax situation is unique, you should consult your own tax adviser(s) with regard to the federal, state and local tax consequences of the purchase, ownership, exchange and redemption of Fund shares. If you invest through a tax-deferred account, such as a retirement plan, you generally will not pay tax on dividends and distributions paid by a Fund until they are distributed from the account. These accounts are subject to complex tax rules, and you should consult your tax adviser. The applicable tax laws affecting a Fund and its shareholders are subject to change, including retroactive change.

The Funds declare dividend distributions daily and pay them monthly. The dividend distribution will include the net investment income and could at times include amounts of realized short-term capital gains, if any, on securities holdings and other Fund assets. Shareholders redeeming shares will receive all dividends declared through the date of redemption. The Funds anticipate that most of their dividends will consist of ordinary income, and that capital gains, if any, will be primarily short-term capital gains. Over the course of the year, substantially all of a Fund's net investment income and net short-term capital gains will be declared as dividends. Net realized long-term capital gains, if any, will be distributed by each Fund at least annually.

Distributions of any long-term capital gains earned by the Funds will be taxable to you as long-term capital gains, regardless of how long you have held your Fund shares.

All distributions are paid in the form of additional shares, unless you have requested that they be distributed to you in cash. This request may be made on your initial Account Application or by writing to the Funds. Distributions are taxable to you in the same manner whether you receive them in cash or reinvest them in additional Fund shares.

If you redeem Fund shares or exchange them for shares of another fund, you generally will be treated as having sold your shares and may recognize gain or loss on the transaction. Such gain or loss will generally be capital gain or loss, if any, which will be subject to the rules on long-term capital gains and losses to the extent you have held your shares for more than one year. Because each Fund seeks to maintain a stable \$1.00 NAV, you are not likely to recognize a gain or loss on the redemption or exchange of shares.

Dividends of each Fund will generally be taxed as ordinary income, although a Fund may also distribute amounts taxable as capital gains.

After the end of each year, each Fund will provide you with information about the dividends and distributions you received. If you do not provide a Fund with your correct taxpayer identification number and any required certifications, you may be subject to back-up withholding on your dividends, distributions and redemption proceeds. It is each Fund's intention to distribute substantially all of its net investment income. At times a portion of a Fund's daily dividend distribution may come from net

## dividends & taxes

realized short-term capital gains or other Fund assets. If, for any distribution, a Fund's net investment income and net realized short-term capital gain are less than the amount of the distribution, the differences could result in a return of capital to investors for tax purposes. Net realized long-term capital gains, if any, will be distributed by each Fund at least annually.

The above discussion is applicable to shareholders who are U.S. persons. If you are a non-U.S. person, please consult your own tax adviser with respect to the tax consequences to you of an investment in a Fund.

## financial highlights

## **Financial Highlights**

The Financial Highlights tables below are intended to help you understand each Fund's financial performance for the periods indicated. Certain information reflects the financial results for a single Fund share. The total returns in the tables represent the rate an investor would have earned or lost on an investment in the respective Fund (assuming reinvestment of all dividends). The information for 2006 and 2007 has been audited by KPMG LLP, whose report, along with each Fund's financial statements, are included in the Funds' Annual Reports, which are available upon request by calling 800-637-1700. For all periods ending on or before May 31, 2005, the information provided was audited by another auditor.

## Primary Fund

	Class R							
		Years	Ended May	31,				
	2007	2006	2005	2004	2003			
Net asset value at beginning of year	\$ 1.0000	\$ 1.0000	\$ 1.0000	\$ 1.0000	\$ 1.0000			
Net investment income	0.0432	0.0309	0.0100	0.0011	0.0065			
income	(0.0432)	(0.0309)	(0.0100)	(0.0011)	(0.0065)			
Net asset value at end of year	\$ 1.0000	\$ 1.0000	\$ 1.0000	\$ 1.0000	\$ 1.0000			
Total Return	4.42%	3.13%	1.01%	0.11%	0.65%			
Ratios/Supplemental Data								
Net assets end of year (millions)	\$9,455.2	\$7,464.5	\$5,987.1	\$6,067.2	\$6,231.8			
Ratio of expenses to average								
net assets, before fee waivers	1.00%	1.00%	1.00%	1.00%	1.00%			
Ratios of expenses to average net assets, net of fee waivers	1.00%	1.00%	1.00%	0.99%	(b)			
Ratio of net investment income to								
average net assets	4.33%	3.13%	1.00%	0.10%	0.64%			

## Primary Fund (continued)

	Ye	August 12, 2003* to May 31,			
	2007	2006	2005	2004	
Net asset value at beginning of period	\$ 1.0000 0.0438 (0.0438) \$ 1.0000 4.47%	\$ 1.0000 0.0314 (0.0314) \$ 1.0000 3.19%	\$ 1.0000 0.0105 (0.0105) \$ 1.0000 1.06%	\$ 1.0000 0.0009 (0.0009) \$ 1.0000 0.09%	
Ratios/Supplemental Data Net assets end of period (millions) Ratio of expenses to average net assets, before fee waivers Ratios of expenses to average net assets, net of fee waivers Ratio of net investment income to average net assets	\$ 11.4 0.95% 0.95% 4.37%	\$ 11.2 0.95% 0.95% 3.12%	\$ 13.1 0.95% (b) 1.00%	\$ 16.0 0.95%(a) (b) 0.14%(a)	

	Investor Class II***									
	Years Ended May 31,									
		007	2006		2005		2004			2003
Net asset value at beginning of year	\$ 1	.0000	\$ 1	.0000	\$ 1	.0000	\$ 1	.0000	\$	1.0000
Net investment income	0	.0458	0	.0334	(	0.0125	(	0.0035	(	0.0090
income	(0	.0458)	(0	.0334)	((	0.0125)	((	0.0035)	((	0.0090)
Net asset value at end of year	\$ 1	.0000	\$ 1	.0000	\$ 1	.0000	\$ 1	.0000	\$	1.0000
Total Return		4.68%		3.39%		1.27%		0.35%		0.90%
Ratios/Supplemental Data										
Net assets end of year (millions)	\$	88.7	\$	75.2	\$	55.7	\$	6.8	\$	14.1
Ratio of expenses to average net assets, before fee waivers		0.75%		0.75%		0.75%		0.75%		0.75%
Ratios of expenses to average net assets, net of fee waivers		0.75%		0.75%		(b)		(b)		(b)
Ratio of net investment income to		4 58%		3 36%		1 33%		0.37%		0.95%

## Primary Fund (continued)

	Investor Class I***							
	Years Ended May 31,				200	ust 12, 03* to ay 31,		
	2	007	2006		2	005	2004	
Net asset value at beginning of period	_	.0000	_	.0000	_	.0000	_	.0000
Net investment income		.0463		0.0339		0.0130		0.0029
Net asset value at end of period	\$ 1.0000		\$\frac{1.0000}{3.45\%}		\$\frac{1.0000}{1.32\%}			0.29%
Total Return		4.73%		3.43%		1.3270		0.29%
Ratios/Supplemental Data								
Net assets end of period (millions) Ratio of expenses to average	\$	28.4	\$	31.6	\$	19.4	\$	26.6
net assets, before fee waivers Ratios of expenses to average		0.70%		0.70%		0.70%		0.70%(a)
net assets, net of fee waivers Ratio of net investment income to		0.70%		0.70%		(b)		(b)
average net assets		4.62%		3.51%		1.26%		0.39%(a)

	Class Treasurer's Trust				
	Years Ended May 31,				
	2007	2006	2005	2004	2003
Net asset value at beginning of year	\$ 1.0000	\$ 1.0000	\$ 1.0000	\$ 1.0000	\$ 1.0000
Net investment income	0.0473	0.0349	0.0140	0.0050	0.0105
income	(0.0473)	(0.0349)	(0.0140)	(0.0050)	(0.0105)
Net asset value at end of year	\$ 1.0000	\$ 1.0000	\$ 1.0000	\$ 1.0000	\$ 1.0000
Total Return	4.84%	3.55%	1.42%	0.50%	1.06%
Ratios/Supplemental Data					
Net assets end of year (millions) Ratio of expenses to average	\$1,238.1	\$1,004.8	\$ 609.7	\$ 443.7	\$ 497.4
net assets, before fee waivers	0.60%	0.60%	0.60%	0.60%	0.60%
Ratios of expenses to average net assets, net of fee waivers	0.60%	0.60%	(b)	(b)	(b)
average net assets	4.73%	3.57%	1.49%	0.50%	1.04%

		Liqui	dity Class V	***			
	Years Ended May 31,						
	2007	2006	2005	2004	2003		
Net asset value at beginning of year	\$ 1.0000	\$ 1.0000	\$ 1.0000	\$ 1.0000	\$ 1.0000		
Net investment income	0.0488	0.0364	0.0155	0.0065	0.0120		
income	(0.0488)	(0.0364)	(0.0155)	(0.0065)	(0.0120)		
Net asset value at end of year	\$ 1.0000	\$ 1.0000	\$ 1.0000	\$ 1.0000	\$ 1.0000		
Total Return	5.00%	3.70%	1.57%	0.65%	1.21%		
Ratios/Supplemental Data							
Net assets end of year (millions)	\$ 112.0	\$ 56.8	\$ 17.6	\$ 16.0	\$ 13.5		
Ratio of expenses to average							
net assets, before fee waivers	0.45%	0.45%	0.45%	0.45%	0.45%		
Ratios of expenses to average							
net assets, net of fee waivers	0.45%	0.45%	(b)	) (b)	(b)		
Ratio of net investment income to							
average net assets	4.88%	3.88%	1.58%	0.65%	1.23%		

		Liquidity Class IV***						
		Years Ended	l May 31,		July 1, 2002* to May 31,			
	2007	2006	2005	2004	2003			
Net asset value at beginning of period	\$ 1.0000	\$ 1.0000	\$ 1.0000	\$ 1.0000	\$ 1.0000			
Net investment income	0.0498	0.0374	0.0165	0.0050	0.0075			
income	(0.0498)	(0.0374)	(0.0165)	(0.0050)	(0.0075)			
Net asset value at end of period	\$ 1.0000	\$ 1.0000	\$ 1.0000	\$ 1.0000	<u>\$ 1.0000</u>			
Total Return	5.10%	3.81%	1.68%	0.51%	0.76%			
Ratios/Supplemental Data								
Net assets end of period (millions) Ratio of expenses to average	\$ 6.6	\$ 9.1	\$ 3.7	\$ 5.1	\$ 0.0^			
net assets, before fee waivers	0.35%	0.35%	0.35%	0.35%(	(a)+ 0.35%(a)+			
Ratios of expenses to average net assets, net of fee waivers	0.35%	0.35%	(b)	(b)	(b)			
average net assets	4.97%	3.88%	1.49%	0.74%(	(a)+ 1.45%(a)+			

		Liquid	lity Class III	***			
	Years Ended May 31,						
	2007	2006	2005	2004	2003		
Net asset value at beginning of year	\$1.0000	\$ 1.0000	\$ 1.0000	\$ 1.0000	\$ 1.0000		
Net investment income	0.0508	0.0384	0.0175	0.0085	0.0140		
Dividends from net investment							
income	0.0508	(0.0384)	(0.0175)	(0.0085)	(0.0140)		
Net asset value at end of year	\$1.0000	\$ 1.0000	\$ 1.0000	\$ 1.0000	\$ 1.0000		
Total Return	5.21%	3.91%	1.78%	0.86%	1.42%		
Ratios/Supplemental Data							
Net assets end of year (millions)	\$ 589.9	\$ 542.5	\$ 552.3	\$1,348.4	\$1,524.7		
Ratio of expenses to average							
net assets, before fee waivers	0.25%	0.25%	0.25%	0.25%	0.25%		
Ratios of expenses to average							
net assets, net of fee waivers	0.25%	0.25%	(b)	(b)	(b)		
Ratio of net investment income to							
average net assets	5.07%	3.84%	1.65%	0.84%	1.41%		

	Liquidity Class II***						
	Yea	rs Ended May 3	31,	February 17, 2004* to May 31,			
	2007	2006	2005	2004			
Net asset value at beginning of period	\$ 1.0000	\$ 1.0000	\$ 1.0000	\$ 1.0000			
Net investment income	0.0513	0.0389	0.0180	0.0025			
income	(0.0513)	(0.0389)	(0.0180)	(0.0025)			
Net asset value at end of period	\$ 1.0000	\$ 1.0000	\$ 1.0000	\$ 1.0000			
Total Return	5.26%	3.96%	1.83%	0.26%			
Ratios/Supplemental Data							
Net assets end of period (millions) Ratio of expenses to average	\$ 303.1	\$ 233.5	\$ 266.5	\$ 0.0^			
net assets, before fee waivers	0.20%	0.20%	0.20%	0.20%(a)			
Ratios of expenses to average net assets, net of fee waivers	0.20%	0.20%	(b	(b)			
average net assets	5 12%	3 93%	1.86%	0.89%(a)			

. , ,		Liqui	dity Class I	***	
		Years	Ended May	31,	
	2007	2006	2005	2004	2003
Net asset value at beginning of year	\$ 1.0000	\$ 1.0000	\$ 1.0000	\$ 1.0000	\$ 1.0000
Net investment income	0.0519	0.0394	0.0185	0.0095	0.0150
income	(0.0519)	(0.0394)	(0.0185)	(0.0095)	(0.0150)
Net asset value at end of year	\$ 1.0000	\$ 1.0000	\$ 1.0000	\$ 1.0000	\$ 1.0000
Total Return	5.31%	4.02%	1.88%	0.96%	1.52%
Ratios/Supplemental Data					
Net assets end of year (millions)	\$ 717.7	\$ 173.5	\$ 61.9	\$ 136.7	\$ 692.0
Ratio of expenses to average net assets, before fee waivers	0.15%	0.15%	0.15%	0.15%	0.15%
Ratios of expenses to average net assets, net of fee waivers	0.13%	0.15%	(b)	(b)	(b)
average net assets	5.21%	4.07%	1.57%	0.95%	1.30%
		Class I	nstitutional*	*	
	v	ear Ended N	Jay 31.	2	une 25, 003* to
	2007	2006	200		May 31, 2004

		Class Institu	utional**	
	Yea	r Ended May 3	1,	June 25, 2003* to May 31,
	2007	2006	2005	2004
Net asset value at beginning of period	\$ 1.0000 0.0523	\$ 1.0000 0.0397	\$ 1.0000 0.0188	\$ 1.0000 0.0090
income	(0.0523)	(0.0397)	(0.0188)	(0.0090)
Net asset value at end of period	\$ 1.0000	\$ 1.0000	\$ 1.0000	\$ 1.0000
Total Return	5.37%	4.05%	1.92%	0.91%
Ratios/Supplemental Data				
Net assets end of period (millions) Ratio of expenses to average	\$15,316.6	\$ 370.8	\$ 190.1	\$ 328.1
net assets, before fee waivers	0.12%	0.12%	0.12%	0.12%(a)
Ratios of expenses to average net assets, net of fee waivers	0.09%	0.12%	(b)	(b)
average net assets	5.26%	4.06%	1.81%	0.97%(a)

	Class 8** (Unaudited)							
		riod from June 1, 2006 to 1gust 31,			Years Ende	d I	May 31,	
		2006		2006	2005		2004	2003
Net asset value at beginning of period	\$	1.0000	\$	1.0000	\$ 1.0000	\$	1.0000	\$ 1.0000
Net investment income		0.0130		0.0401	0.0193		0.0102	0.0157
income		(0.0130)	_	(0.0401)	(0.0193)	_	(0.0102)	(0.0157)
Net asset value at end of period	\$	1.0000	\$	1.0000	\$ 1.0000	\$	1.0000	\$ 1.0000
Total Return		1.31%		4.09%	1.97%		1.03%	1.59%
Ratios/Supplemental Data								
Net assets end of period (millions) .	\$	_	\$	10,184.3	\$4,427.1	\$	11,262.8	\$5,304.3
Ratio of expenses to average net assets, before fee waivers		0.08%(a	)	0.08%	0.08%		0.08%	0.08%
Ratio of expenses to average		0.0070(4	,	0.0070	0.0070		0.0070	0.0070
net assets, net of fee waivers Ratio of net investment income to		0.08%(a	)	0.08%	0.07%		0.08%	0.08%
average net assets		5.18%(a	)	4.08%	1.72%		1.02%	1.45%

#### U.S. Government Fund

			Class R		
		Years	Ended May	31,	
	2007	2006	2005	2004	2003
Net asset value at beginning of year	\$ 1.0000	\$ 1.0000	\$ 1.0000	\$ 1.0000	\$ 1.0000
Net investment income	0.0428	0.0307	0.0102	0.0010	0.0050
income	(0.0428)	(0.0307)	(0.0102)	(0.0010)	(0.0050)
Net asset value at end of year	\$ 1.0000	\$ 1.0000	\$ 1.0000	\$ 1.0000	\$ 1.0000
Total Return	4.37%	3.12%	1.03%	0.10%	0.50%
Ratios/Supplemental Data					
Net assets end of year (millions)	\$4,481.3	\$1,996.1	\$ 940.0	\$ 853.5	\$ 846.7
Ratio of expenses to average net assets, before fee waivers	1.00%	1.00%	1.00%	1.00%	1.00%
Ratio of expenses to average	1.000/	1.000/	1.000/	0.000/	(1-)
net assets, net of fee waivers  Ratio of net investment income to	1.00%	1.00%	1.00%	0.98%	(b)
average net assets	4.28%	3.21%	1.04%	0.10%	0.50%

### U.S. Government Fund (continued)

	Class Treasurer's Trust							
	Years Ended May 31,							
	2007	2006	2005	2004	2003			
Net asset value at beginning of year	\$ 1.0000	\$ 1.0000	\$ 1.0000	\$ 1.0000	\$ 1.0000			
Net investment income	0.0468	0.0347	0.0142	0.0049	0.0090			
income	(0.0468)	(0.0347)	(0.0142)	(0.0049)	(0.0090)			
Net asset value at end of year	\$ 1.0000	\$ 1.0000	\$ 1.0000	\$ 1.0000	\$ 1.0000			
Total Return	4.79%	3.53%	1.44%	0.49%	0.91%			
Ratios/Supplemental Data								
Net assets end of year (millions) Ratio of expenses to average	\$ 179.2	\$ 100.3	\$ 81.2	\$ 19.3	\$ 6.5			
net assets, before fee waivers	0.60%	0.60%	0.60%	0.60%	0.60%			
Ratio of expenses to average net assets, net of fee waivers	0.60%	0.60%	(b)	(b)	(b)			
average net assets	4.68%	3.52%	1.64%	0.48%	0.83%			
		Liqui	dity Class V <sup>3</sup>	***				
			dity Class V <sup>3</sup> Ended May					
	2007		-		2003			
Net asset value at beginning of year	2007 \$ 1.0000	Years	Ended May	31,	2003 \$ 1.0000			
Net asset value at beginning of year  Net investment income  Dividends from net investment		Years 2006	Ended May 2005	31, 2004				
Net investment income	\$ 1.0000	Years 2006 \$ 1.0000	Ended May 2005 \$ 1.0000	31, 2004 \$ 1.0000	\$ 1.0000			
Net investment income	\$ 1.0000 0.0483	Years  2006 \$ 1.0000 0.0362	Ended May 2005 \$ 1.0000 0.0157	31, 2004 \$ 1.0000 0.0064	\$ 1.0000 0.0105			
Net investment income	\$ 1.0000 0.0483 (0.0483)	Years  2006 \$ 1.0000 0.0362 (0.0362)	Ended May 2005 \$ 1.0000 0.0157 (0.0157)	31, 2004 \$ 1.0000 0.0064 (0.0064)	\$ 1.0000 0.0105 (0.0105)			
Net investment income Dividends from net investment income	\$ 1.0000 0.0483 (0.0483) \$ 1.0000	Years  2006 \$ 1.0000 0.0362  (0.0362) \$ 1.0000	Ended May 2005 \$ 1.0000 0.0157 (0.0157) \$ 1.0000	2004 \$ 1.0000 0.0064 (0.0064) \$ 1.0000	\$ 1.0000 0.0105 (0.0105) \$ 1.0000			
Net investment income Dividends from net investment income Net asset value at end of year Total Return	\$ 1.0000 0.0483 (0.0483) \$ 1.0000	Years  2006 \$ 1.0000 0.0362  (0.0362) \$ 1.0000	Ended May 2005 \$ 1.0000 0.0157 (0.0157) \$ 1.0000	2004 \$ 1.0000 0.0064 (0.0064) \$ 1.0000	\$ 1.0000 0.0105 (0.0105) \$ 1.0000			
Net investment income Dividends from net investment income Net asset value at end of year Total Return  Ratios/Supplemental Data Net assets end of year (millions) Ratio of expenses to average net assets, before fee waivers	\$ 1.0000 0.0483 (0.0483) \$ 1.0000 4.94%	Years 2006 \$ 1.0000 0.0362 (0.0362) \$ 1.0000 3.69%	Ended May 2005 \$ 1.0000 0.0157 (0.0157) \$ 1.0000 1.59%	31, 2004 \$ 1.0000 0.0064 (0.0064) \$ 1.0000 0.64%	\$ 1.0000 0.0105 (0.0105) \$ 1.0000 1.06%			
Net investment income Dividends from net investment income Net asset value at end of year Total Return  Ratios/Supplemental Data Net assets end of year (millions) Ratio of expenses to average	\$ 1.0000 0.0483 (0.0483) \$ 1.0000 4.94% \$ 31.4	Years  2006 \$ 1.0000 0.0362  (0.0362) \$ 1.0000 3.69% \$ 16.3	Ended May 2005 \$ 1.0000 0.0157 (0.0157) \$ 1.0000 1.59%	31, 2004 \$ 1.0000 0.0064 (0.0064) \$ 1.0000 0.64% \$ 0.0^ 0.44%	\$ 1.0000 0.0105 (0.0105) \$ 1.0000 1.06% \$ 5.8 0.45%			

### U.S. Government Fund (continued)

	Liquidity Class III***									
	Years Ended May 31,									
		2007	_2	006	_2	005	2	004	_2	003
Net asset value at beginning of year	\$ 1	1.0000	\$ 1	.0000	\$ 1	.0000	\$ 1	.0000	\$ 1	.0000
Net investment income	(	0.0503	0	.0382	0	0.0177	0	.0084	0	0.0125
income	((	0.0503)	(0	.0382)	(0	<u>.0177</u> )	(0	0.0084)	(0	).0125)
Net asset value at end of year	\$ 1	1.0000	\$ 1	.0000	\$ 1	.0000	\$ 1	.0000	\$ 1	.0000
Total Return		5.15%		3.89%		1.80%		0.84%		1.27%
Ratios/Supplemental Data										
Net assets end of year (millions)	\$	24.4	\$	23.4	\$	4.6	\$	66.0	\$	50.1
Ratio of expenses to average net assets, before fee waivers		0.25%		0.25%		0.25%		0.25%		0.25%
Ratio of expenses to average net assets net of fee waivers		0.25%		0.25%		(b)	1	(b)	1	(b)
Ratio of net investment income to		0.20,0		0.2070		(0)		(0)		(0)
average net assets		5.03%		3.96%		1.44%		0.83%		1.28%

		Lie	quidity Clas	s I***	
		Years Ende	d May 31,		November 18, 2002* to May 31,
	2007	2006	2005	2004	2003
Net asset value at beginning of period	\$ 1.0000	\$ 1.0000	\$ 1.0000	\$ 1.0000	\$ 1.0000
Net investment income Dividends from net investment	0.0514	0.0392	0.0187	0.0094	0.0061
		(0.0392)	(0.0187)	(0.0094)	(0.0061)
Net asset value at end of period	\$ 1.0000	\$ 1.0000	\$ 1.0000	\$ 1.0000	<u>\$ 1.0000</u>
Total Return	5.27%	4.00%	1.90%	0.94%	0.61%
Ratios/Supplemental Data					
Net assets end of period (millions) .	\$ 81.0	\$ 0.1	\$ 0.1	\$ 0.1	\$ 0.1
Ratio of expenses to average					
net assets, before fee waivers	0.15%	0.15%	0.15%	0.15%	0.15%(a)
Ratio of expenses to average					
net assets net of fee waivers	0.14%	0.15%	(b)	(b)	(b)
Ratio of net investment income to					
average net assets	5.18%	4.19%	1.87%	0.93%	1.17%(a)

### U.S. Government Fund (continued)

	Yea	r Ended May 3	1,	February 24, 2004* to May 31,
	2007	2006	2005	2004
Net asset value at beginning of period	\$ 1.0000 0.0517 (0.0517) \$ 1.0000 5.30%	\$ 1.0000 0.0395 (0.0395) \$ 1.0000 4.03%	\$ 1.0000 0.0190 (0.0190) \$ 1.0000 1.94%	\$ 1.0000 0.0025 (0.0025) \$ 1.0000 0.25%
Ratios/Supplemental Data  Net assets end of period (millions)  Ratio of expenses to average	\$1,158.4	\$ 128.5	\$ 45.2	\$ 1.0
net assets, before fee waivers Ratio of expenses to average	0.12%	0.12%	0.12%	0.13%(a)
net assets, net of fee waivers Ratio of net investment income to	0.11%	0.12%	(b)	(b)
average net assets	5.18%	3.96%	2.12%	0.96%(a)

	Class 8** (Unaudited)								
	June	od From e 1, 2006 ugust 31,	Years Ended May 31,						ne 7, )2* to ny 31,
	2006		2006	2005		2004		2003	
Net asset value at beginning of period	\$	1.0000	\$ 1.0000	\$	1.0000	\$	1.0000	\$ 1	.0000
Net investment income	0.0129		0.0399	0.0194		0.0101		0.0142	
income		0.0129)	(0.0399)	_(	(0.0194)	(	0.0101)	(0	.0142)
Net asset value at end of period $\ldots$	\$	1.0000	\$ 1.0000	\$	1.0000	\$	1.0000	\$ 1	.0000
Total Return		1.30%	4.07%		1.98%		1.01%		1.44%
Ratios/Supplemental Data									
Net assets end of period (millions) . Ratio of expenses to average	\$	0.0	\$1,762.5	\$	439.1	\$	283.5	\$	49.1
net assets, before fee waivers		0.08%(a)	0.08%		0.08%		0.08%		0.08%(a
Ratios of expenses to average net assets, net of fee waivers Ratios of net investment income to		0.08%(a)	0.07%		(b)		(b)	)	(b)
average net assets		5.13%(a)	4.27%		1.98%		1.00%		1.20%(a

### U.S. Treasury Fund

	Class R							
		Year	s Ended Ma	y 31,				
	2007	2006	2005	2004	2003			
Net asset value at beginning of year	\$ 1.0000	\$ 1.0000	\$ 1.0000	\$ 1.0000	\$ 1.0000			
Net investment income	0.0395	0.0273	0.0083	0.0009	0.0047			
income	(0.0395)	(0.0273)	(0.0083)	(0.0009)	(0.0047)			
Net asset value at end of year	\$ 1.0000	\$ 1.0000	\$ 1.0000	\$ 1.0000	\$ 1.0000			
Total Return	4.03%	2.77%	0.83%	0.09%	0.47%			
Ratios/Supplemental Data								
Net assets end of year (millions) Ratio of expenses to average	\$ 503.0	\$ 429.4	\$ 313.9	\$ 377.5	\$ 356.2			
net assets, before fee waivers Ratios of expenses to average	1.00%	1.00%	1.00%	1.00%	1.00%			
net assets net of fee waivers	1.00%	0.99%	0.99%	0.89%	1.00%			
average net assets	3.95%	2.77%	0.80%	0.09%	0.47%			
		Class	Treasurer's	Trust				
			Treasurer's 's Ended Ma					
	2007				2003			
Net asset value at beginning of year	2007 \$ 1.0000	Year	s Ended Ma	y 31,	2003 \$ 1.0000			
Net asset value at beginning of year Net investment income		Year 2006	s Ended Ma	y 31, 2004				
Net investment income	\$ 1.0000	Year 2006 \$ 1.0000	2005 \$ 1.0000	y 31, 2004 \$ 1.0000	\$ 1.0000			
Net investment income Dividends from net investment	\$ 1.0000 0.0435	Year 2006 \$ 1.0000 0.0313	2005 \$ 1.0000 0.0121	y 31, 2004 \$ 1.0000 0.0039	\$ 1.0000 0.0086			
Net investment income	\$ 1.0000 0.0435 (0.0435)	Year  2006  \$ 1.0000  0.0313  (0.0313)	2005 \$ 1.0000 0.0121 (0.0121)	y 31, 2004 \$ 1.0000 0.0039 (0.0039)	\$ 1.0000 0.0086 (0.0086)			
Net investment income  Dividends from net investment income  Net asset value at end of year	\$ 1.0000 0.0435 (0.0435) \$ 1.0000	Year 2006 \$ 1.0000 0.0313 (0.0313) \$ 1.0000	** Ended Ma 2005 \$ 1.0000 0.0121 (0.0121) \$ 1.0000	y 31, 2004 \$ 1.0000 0.0039 (0.0039) \$ 1.0000	\$ 1.0000 0.0086 (0.0086) \$ 1.0000			
Net investment income Dividends from net investment income Net asset value at end of year Total Return	\$ 1.0000 0.0435 (0.0435) \$ 1.0000	Year 2006 \$ 1.0000 0.0313 (0.0313) \$ 1.0000	** Ended Ma 2005 \$ 1.0000 0.0121 (0.0121) \$ 1.0000	y 31, 2004 \$ 1.0000 0.0039 (0.0039) \$ 1.0000	\$ 1.0000 0.0086 (0.0086) \$ 1.0000			
Net investment income Dividends from net investment income Net asset value at end of year Total Return  Ratios/Supplemental Data Net assets end of year (millions)	\$ 1.0000 0.0435 (0.0435) \$ 1.0000 4.44%	Year 2006 \$ 1.0000 0.0313 (0.0313) \$ 1.0000 3.18%	\$ Ended Ma 2005 \$ 1.0000 0.0121 (0.0121) \$ 1.0000 1.23%	y 31, 2004 \$ 1.0000 0.0039 (0.0039) \$ 1.0000 0.39%	\$ 1.0000 0.0086 (0.0086) \$ 1.0000 0.87%			
Net investment income Dividends from net investment income Net asset value at end of year Total Return  Ratios/Supplemental Data Net assets end of year (millions) Ratio of expenses to average net assets, before fee waivers	\$ 1.0000 0.0435 (0.0435) \$ 1.0000 4.44% \$ 38.4	Year  2006 \$ 1.0000 0.0313  (0.0313) \$ 1.0000 3.18% \$ 69.3	** Ended Ma 2005 \$ 1.0000 0.0121 (0.0121) \$ 1.0000 1.23%	y 31, 2004 \$ 1.0000 0.0039 (0.0039) \$ 1.0000 0.39% \$ 251.4 0.60%	\$ 1.0000 0.0086 (0.0086) \$ 1.0000 0.87% \$ 281.9 0.60%			

# U.S. Treasury Fund (continued)

			In	vestor	Class II*	**	
		Y	ear Ende	d May	31,	20	ust 16, )04* Iay 31,
		2007		2	006_		005_
Net asset value at beginning of period .		\$ 1	.0000	\$ 1	.0000	\$ 1	.0000
Net investment income		-	0.0420		0.0298 0.0298)		.0100 .0100)
Net asset value at end of period		\$ 1	.0000	\$ 1	.0000	\$ 1	.0000
Total Return		-	4.29%		3.03%		1.01%
Ratios/Supplemental Data  Net assets end of period (millions) Ratio of expenses to average		\$	8.1	\$	13.2	\$	1.4
net assets, before fee waivers			0.75%		0.75%		0.76%(a)
Ratios of expenses to average net assets net of fee waivers Ratio of net investment income to			0.75%		0.75%		(b)
average net assets			4.20%		3.31%		1.39%(a)
			Liquidity	Class	V***		
	Yea	ır End	ed May 3	1.		20	gust 7, 03* to
	2007		006		005		ay 31, 004
Net asset value at beginning of period	\$ 1.0000	\$ 1	.0000	\$ 1	.0000	\$	.0000
Net investment income	0.0450		.0328		.0137	_	0.0043
income	(0.0450)	(0	.0328)	(0	.0137)	((	0.0043)
Net asset value at end of period	\$ 1.0000	\$ 1	.0000	\$ 1.0000		\$ 1.0000	
Total Return	4.60%		3.34%		1.38%		0.43%
Ratios/Supplemental Data							
Net assets end of period (millions) Ratio of expenses to average	\$ 29.5	\$	3.5	\$	0.0^	\$	0.0^
Net assets end of period (millions) Ratio of expenses to average net assets, before fee waivers		\$	3.5 0.45%	\$	0.0^ 0.45%	\$	0.0^ 0.43%(a)
Net assets end of period (millions) Ratio of expenses to average	\$ 29.5	\$	- 1-	\$		\$	

# U.S. Treasury Fund (continued)

	Period From December 27, 2006* to May 31, 2007
Net asset value at beginning of period	\$ 1.0000
Net investment income	0.0207 (0.0207)
Net asset value at end of period.	\$ 1.0000
Total Return	2.09%
Ratios/Supplemental Data	
Net assets end of period (millions)	\$ 0.0^ 0.15%(a) 0.15%(a) 4.84%

		Liquidity	Class III***	
	Yea	August 7, 2003* to May 31,		
	2007	2006	2005	2004
Net asset value at beginning of period	\$ 1.0000	\$ 1.0000	\$ 1.0000	\$ 1.0000
Net investment income	0.0469	0.0348	0.0156	0.0058
income	(0.0469)	(0.0348)	(0.0156)	(0.0058)
Net asset value at end of period	\$ 1.0000	\$ 1.0000	\$ 1.0000	\$ 1.0000
Total Return	4.80%	3.54%	1.59%	0.58%
Ratios/Supplemental Data				
Net assets end of period (millions)	\$ 0.0^	\$ 13.1	\$ 0.0^	\$ 0.0^
Ratio of expenses to average				
net assets, before fee waivers	0.25%	0.25%	0.25%	0.26%(a)
Ratios of expenses to average				
net assets net of fee waivers	0.25%	0.25%	(b)	(b)
Ratio of net investment income to				
average net assets	4.50%	4.24%	1.66%	0.71%(a)

# U.S. Treasury Fund (continued)

		Class Ins		
	Yea	r Ended May 3	February 24, 2004* to May 31,	
	2007	2006	2005	2004
Net asset value at beginning of period	\$ 1.0000	\$ 1.0000	\$ 1.0000	\$ 1.0000
Net investment income	0.0483	0.0361	0.0170	0.0022
income	(0.0483)	(0.0361)	(0.0170)	(0.0022)
Net asset value at end of period	\$ 1.0000	\$ 1.0000	\$ 1.0000	\$ 1.0000
Total Return	4.95%	3.68%	1.72%	0.22%
Ratios/Supplemental Data				
Net assets end of period (millions)	\$ 10.2	\$ 0.1	\$ 0.0^	\$ 0.0^
Ratio of expenses to average net assets, before fee waivers	0.12%	0.12%	0.12%	0.12%(a)
Ratios of expenses to average net assets net of fee waivers	0.11%	0.11%	(b)	(b)
Ratio of net investment income to average net assets	4.86%	6.46%	1.78%	0.83%(a)

	Class 8** (Unaudited)									
	Period From June 1, 2006 to August 31,		Years Ended May 31,					June 7, 2002* to May 31,		
	2	2006	2	006	2	2005	2	004	_2	003
Net asset value at beginning of period	\$ 1.0000		\$ 1.0000		\$ 1.0000		\$ 1.0000		\$ 1.0000	
Net investment income	0.0120		0.0366 0.0173		0.0173	0.0091		0.0143		
income	((	0.0120)	(0	0.0366)	((	0.0173)	(0	.0091)	(0	.0143)
Net asset value at end of period	\$ 1	.0000	\$ 1	.0000	\$ 1	.0000	\$ 1	.0000	\$ 1	.0000
Total Return		1.20%		3.73%		1.77%		0.91%		1.44%
Ratios/Supplemental Data										
Net assets end of period (millions) .	\$	0.0	\$	23.1	\$	45.3	\$	45.9	\$	10.4
Ratio of expenses to average										
net assets, before fee waivers		0.08%(a)		0.08%		0.08%		0.08%		0.08%(a)
Ratios of expenses to average										
net assets net of fee waivers		0.08%(a)		0.07%		(b)		(b)		(b)
Ratio of net investment income to										
average net assets		4.77%(a)		3.58%		1.69%		0.90%		1.12%(a)

#### Reserve Liquid Performance Money Market Fund

	Liqui	dity Class I***
	Year Ended May 31, 2007	
Net asset value at beginning of period	\$ 1.0000	\$ 1.0000
Net investment income	0.0525 (0.0525)	0.0180 (0.0180)
Net asset value at end of period	\$ 1.0000	\$ 1.0000
Total Return	5.39%	1.82%(c)
Ratios/Supplemental Data  Net assets end of period (millions) Ratio of expenses to average net assets, before fee waivers Ratio of expenses to average net assets, net of fee waivers Ratio of net investment income to average net assets	\$ 39.0 0.15% 0.01% 5.32%	\$ 0.1 0.15%(a) 0.00%(a) 4.57%(a)
	C	Class Treasurer's Trust
	_	Period from December 7, 2006* to May 31, 2007
Net asset value at beginning of period		\$ 1.0000
Net investment income		0.0256 (0.0256)
Net asset value at end of period		\$ 1.0000
Total Return		2.59%(c)
Ratios/Supplemental Data		
Net assets end of period (millions)		\$ 5.1 0.60%(a) 0.01%(a)

<sup>\*</sup> Inception of Class operations.

5.34%(a)

- (a) Annualized.
- (b) As there were no fee waivers during the period, this is not applicable.

Ratio of net investment income to average net assets .....

(c) Not Annualized.

<sup>\*\*</sup> Effective September 1, 2006, Class 12 was renamed Class Institutional, and Class 8 was no longer offered.

<sup>\*\*\*</sup> Effective September 28, 2007, Classes 15, 20, 25, 35 and 45 were renamed Liquidity Class I, Liquidity Class II, Liquidity Class IV, and Liquidity Class V, respectively, and Classes 70, 75 and 95 were renamed Investor Class I, Investor Class II and Investor Class III, respectively.

<sup>+</sup> The share class did not have assets as shown outstanding during the entire period indicated. Therefore, ratios were annualized based on the period that the class held assets and therefore was allocated income and expenses.

<sup>^</sup> Amount is less than \$50,000.



#### PROTECTING YOUR PRIVACY AT THE RESERVE\*

**Protecting Customer Information:** Keeping your personal information secure is important to us at The Reserve. This Privacy Policy explains how we protect your privacy, when we collect and use information about you in order to administer your account, and the measures we take to safeguard that information.

ALL PERSONAL INFORMATION PROVIDED BY OUR CUSTOMERS IS USED EXCLUSIVELY TO ADMINISTER OUR BUSINESS AND RELATED SERVICES IN A MANNER CONSISTENT WITH ALL APPLICABLE LAWS AND REGULATIONS. IT IS KEPT CONFIDENTIAL AND NOT SOLD TO THIRD PARTIES FOR USE IN MARKETING OR SOLICITATION, WE MAINTAIN YOUR PERSONAL INFORMATION ACCORDING TO STRICT STANDARDS OF SECURITY AND CONFIDENTIALITY.

The Reserve requires that employees with access to confidential information not use or disclose the information except for our internal business use. Only employees who need this information to service your accounts have access to this information. Such employees are trained to safeguard your personal information.

Who Is Covered by Our Privacy Policy: This Privacy Policy applies to all current and former customers of The Reserve. Customers who receive information from The Reserve through the Internet are covered by The Reserve's Internet Security Statement, which is posted on our Web site at www.TheR.com. The site also contains links to unaffiliated Web sites. The Reserve is not responsible for the privacy practices or the content of such other Web sites.

Customers receive our Privacy Policy when they open a new account and annually thereafter. Our current policy is available online at www.TheR.com. You will be notified of any major change to the Privacy Policy.

#### Types of Information We Collect From Our Customers:

- Information from applications, incoming phone calls, online registrations or other forms (such as your name, address, e-mail address, social security number and income).
- Information about your Reserve account, account transactions (e.g., account number, spending and payment history, use of online products and services) and other transactions with The Reserve and others.
- Information about your creditworthiness, credit history, and information about you obtained from consumer reporting agencies or other companies we work with, and information obtained in connection with our efforts to protect against fraudulent or unauthorized use of your account(s).

- If you visit our Web site, we use software to collect anonymous data including browser types, pages visited, date of visit and time spent on our site. With or without cookies, our Web site keeps track of usage data, such as the source address of a page request, your IP address or domain name, the date and time of the page request, the referring Web site (if any) and other parameters in the URL. We use this data to better understand Web site usage and to improve our Web site. The information is stored in log files and is used for aggregated and statistical reporting. This log information is not linked to personally identifiable information gathered elsewhere on the site. Please refer to our Internet Security Statement found on our Web site at www.TheR.com for more information.
- If you utilize The Reserve's online services, we retain your user ID and
  password and information about your use of our Web site so that we can
  recognize you as a registered user of a Reserve online service and
  personalize your online session.

Use of Information: When we collect personal information from you, we will reference this policy or otherwise explain to you how we intend to use the information. We use personal information in ways compatible with the purposes for which we originally requested it. We limit the collection and use of personal information to what is necessary to administer our business. The Reserve shares personal information about you to give you superior customer service, provide convenient access to our services and make a wider range of products available to you. We share this information in the following ways:

- <u>Legal and Routine Business Reasons</u>. The Reserve may disclose personal information as required by law. We do reserve the right to disclose personal information in limited circumstances where we believe in good faith that disclosure is required under law, to cooperate with regulators or law enforcement authorities, to process and service your account(s), to protect against fraud, to protect the security of our records, to protect our rights or property, or upon your written request. Personal information may be shared with third-party service providers for the sole purpose of performing services for The Reserve. Companies we hire to provide support services must conform to our privacy standards. They are required to keep this information confidential and not use it for any other purpose than to carry out the services they are performing for The Reserve, such as printing statements, checks, etc.
- Marketing Purposes. We may also share information we have about you, as
  described above, with third parties hired by The Reserve to market The
  Reserve products and services exclusively, except for information about
  customers in our Cash Sweep program.
- Sharing Information within The Reserve. The Reserve and its affiliated companies offer a selection of financial products and services. We may share information we have about you, as described above, among these entities. Some of the benefits to you include improved customer service and responsiveness and detection of unusual behavior to help prevent unauthorized transactions or fraud.

**Questions:** If you have any questions, please call our Institutional Sales Department between the hours of 8:00a.m. and 5:00p.m. Eastern Time or send a letter to The Reserve, Attn: Administrative Department, 1250 Broadway, New York, NY 10001-3701.

We constantly evaluate our procedures to protect personal information and make every effort to keep your personal information accurate and current. If you identify any error in your personal information or need to change that information, please contact us and we will update our records. If you have any questions, please contact us by e-mail at customerservice@TheR.com or call us at 800-637-1700 and press "0".

**Options Relating to Disclosure of Personal Information:** We will not contact you regarding additional Reserve products or services, and we will not provide personal information to any third parties for this purpose, if you instruct us not to do so. To give us such instructions, please e-mail us at customerservice@TheR.com or call us at 800-637-1700 and press "0". If you choose this option, we will continue to contact you from time to time to notify you of changes or updates to your account, to our services or to our Web site.

#### Ways you can protect your privacy:

Here are some measures to take to help prevent theft of your identity:

- Do not share your account information, including personal or secret codes or passwords, with others.
- Never provide confidential information to unknown callers.
- Protect your account records including all statements and receipts.
- Use a secure browser when doing business on the Internet, and exit online applications when finished.

#### If you believe you may be a victim of identity theft, you should:

- Contact The Reserve customer service immediately.
- Report the theft to each of these credit reporting agencies: Experian 888-397-3742;
   Equifax 800-525-6285 and TransUnion 800-680-7289.
- File a police report in your local jurisdiction; retain the report number and name
  of the officer with whom you filed the report.
- Contact the Federal Trade Commission's Identity Theft Hotline at 877-IDTHEFT to file a complaint or go to www.consumer.gov/idtheft.
- \* All references in this notice to "The Reserve" or "Reserve" include the Reserve family of funds, Reserve Management Corporation, Reserve Management Company, Inc., or Resrv Partners, Inc., member FINRA.

This Prospectus contains the information about each Fund which a prospective investor should know before investing.

The Statement of Additional Information ("SAI") contains additional and more detailed information about the Funds, and is incorporated by reference into this Prospectus. Each Fund's Annual and Semi-Annual Reports list the Fund's holdings, describe Fund performance, and include other information about the Fund's investments. You may obtain these documents without charge, make inquiries or request other information about the Funds by calling The Reserve toll free at 800-637-1700. You may also download these documents and the SAI from the Funds' Web site at www.TheR.com, or by writing to The Reserve, 1250 Broadway, New York, NY 10001-3701.

Information about each Fund (including the SAI) can be reviewed and copied at the SEC's Public Reference Room in Washington, D.C. For information on the operation of the public reference room, call 1-202-551-8090. Reports and other information about the Funds are also available on the SEC's Internet site at http://www.sec.gov. Copies of this information may be obtained, after paying a duplicating fee, at the following E-mail address: publicinfo@sec.gov, or by writing the Public Reference Section of the SEC, Washington, D.C. 20549-0102.

Investors are advised to read and retain this Prospectus for future reference.



General Information and 24-Hour Yield and Balance Information 800-637-1700 • www.TheR.com

Distributor – Resrv Partners, Inc. RF/PGT 09/07

Investment Company File Number: 811-2033

®The Reserve Fund